

October 5, 2020

Ms. Kimberly N. Tisa
PCB Coordinator
U.S. Environmental Protection Agency
5 Post Office Square, Suite 100 (OSRR07-2)
Boston, Massachusetts 02109-3912

Re: 2020 Interior Conditions Assessment – PCBs in Building Materials

Fairfield Ludlowe High School, Fairfield, Connecticut

#### Dear Ms. Tisa:

This letter has been prepared on behalf of the Fairfield Public Schools to provide a summary of results for the most recent round of indoor monitoring conducted in support of the ongoing assessment of interior conditions with regard to the presence of polychlorinated biphenyl (PCB) containing paints on interior concrete masonry unity (CMU) wall surfaces at the Fairfield Ludlowe High School (FLHS) building located at 785 Unquowa Road in Fairfield, Connecticut.

#### **Background**

As required by Condition 1(b) of the United States Environmental Protection Agency's (EPA) December 10, 2015 PCB Cleanup and Disposal Approval under 40 CFR 761.61(c) and 761.79(h) (the Approval) for the building, a Feasibility Study was submitted in December 2017 to assess potential remedial alternatives and select a remedial option to address an underlying, non-accessible ≥ 50 parts per million (ppm) PCB containing interior paint in the 1961/1962 portion of the FLHS. Given that interior paints within the 1950 and 1971/1972 portions of the building have been detected with concentrations of < 50 ppm PCBs and are also subject to 40 CFR 761 and the Connecticut Department of Energy and Environmental Protection's (CTDEEPs) PCB Program, the Feasibility Study included an evaluation and approach for interior paints where PCBs have been detected at concentrations > 1 ppm.

As described in the Feasibility Study, an evaluation of interior conditions was conducted to confirm the conceptual site model and to demonstrate stabilized conditions in the interior environment via indoor air sampling and surface wipe sampling of painted surfaces and higher dermal contact surfaces such as tables and windowsills. Prior to this most recent event, four rounds of indoor air sampling (April 2017, December 2017, June 2018, and June 2019) and two rounds of surface wipe sampling (April 2017 and December 2017) were conducted with all results reported to EPA.

In summary, analytical results from the 37 wipe samples collected from painted surfaces and the nine samples collected from horizontal surfaces reported PCBs as non-detect (< 0.20 ug/100cm²) indicating that PCBs are not available for direct contact transfer from painted surfaces or from surfaces with anticipated higher dermal contact. Based on these results, no further wipe sampling of horizontal surfaces were proposed for future monitoring events.

With regard to the indoor air assessment, discussions with school personnel indicated that collecting indoor air samples over three calendar intervals would represent differing ventilation and seasonal conditions, as this is driven by the individual unit/room ventilation units operated when the rooms are in use/students in session. The three events are represented by:

- Cooler Temperatures Fall and Spring
- Colder Temperatures Late Fall/Winter
- Warmer Temperatures –Summer/Early Fall

The results of the three rounds of indoor air sampling indicated all sample results were below EPA's published levels for indoor air in a school environment and/or the site-specific calculated levels for workers in year-round occupied spaces of the building, specific to the subject uses. With regard to seasonal



variations, the average reported PCB concentrations were higher during the warmer temperature sampling event with the exception of the 1971/1972 wings where the average concentration was slightly higher during the winter sampling event.

Based on the results of the three sampling events, and because the Feasibility Study is still under review, it was proposed in the November 2018 submittal to conduct an additional round of indoor air sampling in June 2019 to provide additional monitoring data from the warmer periods of Summer/Early Fall when the average reported PCB concentrations were typically the higher of the three previous sampling events.

Nineteen indoor air samples and one ambient/outdoor air sample were collected on June 20, 2019 from the locations proposed in the November 2018 submittal.

Overall, the results of the June 2019 indoor air sampling supported the conceptual site model and continued to demonstrate a stabilized interior condition with no significant risk to building occupants through potential inhalation pathways (all results well below the applicable exposure level). Specifically, the average reported concentration decreased from 107 ng/m³ in 2018 to 28.3 ng/m³ in 2019 and the highest reported concentration decreased from 365.8 ng/m³ in 2018 to 119 ng/m³ in 2019.

Based on these seasonal rounds of data and the results of the 2019 sampling event, it was proposed to collect annual indoor air samples during the summer months during periods of warmer seasonal conditions.

#### Indoor Air Sampling Event - August 2020

Nineteen indoor air samples and one ambient/outdoor air sample were collected on August 18, 2020. While the sampling event was planned to be conducted in June to coincide with conditions at the end of the school year (consistent with 2019), due to access restrictions associated with the Covid-19 pandemic the sampling event was rescheduled for August.

Sample locations were selected consistent with the 2019 sampling event to include samples for each building wing on each floor and from spaces with year-round occupancy. As with previous indoor air sampling events, the locations included various dates of construction, types of paint within a space, and spaces which either did or did not formerly contain window caulking containing PCBs  $\geq$  50 ppm (removal of  $\geq$  50 ppm PCB caulking was completed in 2017 and 2018).

Samples were collected over a minimum of six hours in accordance with EPA Compendium Method TO-10A Determination of Pesticides and Polychlorinated Biphenyls in Ambient Air Using Low Volume Polyurethane Foam (PUF) Sampling. Samples were submitted to ConTest Analytical Laboratory for PCB homolog analysis via Gas Chromatographic/Multi-Detector Detection.

Two samples, collected from Room 305 and Room 24, were collected over a period of 282 minutes and 92 minutes, respectively, due to pump failures. A comparison of these results to other results from the other spaces in this group included in the 2020 and 2019 sampling events was conducted to evaluate the representativeness and usability of these two data points. Results of this evaluation indicated that both results (24.3 ng/m³ in Room 305 and 9.8 ng/m³ in Room 24) were within the range of sample results for the 2019 event and that neither were the lowest reported concentration of PCBs from similar spaces included in the 2020 event. Based on this evaluation, the results are considered representative of conditions and useable for this annual monitoring event.

Field observations made during the sampling event and discussions with school personnel indicated that the ventilation system was operating under normal warm weather conditions at the time of the sampling. Room windows and doors were kept shut during the sampling event. Temperature in the rooms during the sampling event were in the 70's and outdoor weather was sunny.

A summary of the analytical results is provided on Table 1 and below.



Overall, the analytical results were compared to the target indoor air levels of 500 to 600 ng/m³ (EPA's published levels for the evaluation of indoor school air for high school age students and age 19+ students and adults) or the site-specific risk-based exposure level of 355 ng/m³ for a limited number of administrative and custodial staff that work year-round at the school (as described in the memorandum entitled "Additional Indoor Air Calculated Exposure Levels" dated May 16, 2018). As shown on Table 1, analytical results from each of the 19 samples were below the applicable exposure level with maximum reported concentrations in each of the three areas of 10.3 ng/m³ (1950 Areas), 19.4 ng/m³ (1971/1972 Areas), and 80.8 ng/m³ (1961/1962 Areas).

As described above, the samples were collected in August to evaluate indoor air conditions during warmer periods when the concentrations of PCBs in indoor air are anticipated to be highest (based on the previous sampling results). Therefore, the following evaluation includes a comparison of the results to the June 2018 and 2019 sampling results to evaluate conditions over time (year to year). A summary of the analytical results for each construction area/type of space is provided below.

- 1950 area (no ≥ 50 ppm PCB caulking or paints) A total of three samples were collected, one from each floor including one sample from within a space with reported year-round occupancy (the main administrative office on the 2<sup>nd</sup> floor). Analytical results indicated that PCBs were non-detect in one sample and present at concentrations of 8.6 and 10.3 ng/m³ in the other two samples with an average reported concentration of 9.5 ng/m³. These results were consistent with the June 2018 sampling event (total PCBs at concentrations of 7.6, 13.8, and 26.2 ng/m³ [average of 15.9 ng/m³]) and the 2019 sampling event where analytical results ranged from 4.1 to 39.3 ng/m³ with an average reported concentration of 18 ng/m³.
- 1971/1972 area (≥ 50 ppm window caulking, no ≥ 50 ppm paint) Five samples were collected from the east and west side areas of this portion of the FLHS. Analytical results were reported as follows:
  - One sample was collected from a hallway (transitory area) without ≥ 50 ppm caulking. Analytical results were reported at a concentration of 19.4 ng/m³. This result is lower than the reported concentration from the June 2018 and June 2019 sampling results where PCBs were reported at concentrations of 106 ng/m³ and 46 ng/m³, respectively.
  - o Four samples were collected from spaces that had caulking abated in either 2017 or 2018 including one sample from Room 247 which is reported to have year-round occupancy. Analytical results from these samples reported PCBs as non-detect in one sample and at concentrations of 7.8, 8.3, and 10.6 ng/m³. These results were generally lower than the June 2018 sampling event (total PCBs ranging from 1.5 to 15.5 ng/m³) and the 2019 event where results ranged from 7 to 108.3 ng/m³ with an average of 34.8 ng/m³ (compared to the 2020 average of 6.7 ng/m³).
- 1961/1962 area (former ≥ 50 ppm window caulking and ≥ 50 ppm paint in select areas) Eleven samples were collected from these portions of the FLHS building. Analytical results were reported as follows:
  - One sample was collected from spaces that did not contain ≥ 50 ppm paint or ≥ 50 ppm caulking. Analytical results from this sample reported PCBs at a concentration of 9.4 ng/m³, consistent with the June 2018 and June 2019 sampling event when PCBs were reported at concentrations of 8.0 ng/m³ and 14.6 ng/m³, respectively.
  - Five samples were collected from spaces that did not contain ≥ 50 ppm paint but did have ≥ 50 ppm caulking that was abated in 2017 or 2018. Analytical results from these samples reported PCBs at concentrations ranging from 8.8 to 67.5 ng/m³. These results were lower than the results from samples collected in June 2018 where PCBs were reported at concentrations ranging from 24.5 to 365.8 ng/m³. The results from the 2020 event are



- consistent with the results from June of 2019 where PCBs were reported at concentrations range from 9 to 46 ng/m<sup>3</sup>.
- o Five samples were collected from spaces that did contain ≥ 50 ppm paint and did have ≥ 50 ppm caulking that was abated in either 2017 or 2018. Analytical results from these samples reported PCBs concentrations ranging from 23.6 to 80.8 ng/m³ with an average reported concentration of 53.0 ng/m³. Overall, these results are lower than the results from these spaces associated with the 2018 sampling event where PCBs were reported at concentrations ranging from 22 to 215 ng/m³. The results from the 2020 sampling event are consistent with those reported in the seven samples collected from these spaces in 2019. Analytical results from that sampling event reported PCBs as non-detect in one sample and at concentrations ranging from 7 to 119 ng/m³ with an average reported concentration of 53.5 ng/m³.

A graphical representation of the indoor air sampling results from each of the three construction areas over the three sampling events is presented in Attachment A for comparison purposes.

The locations of the indoor air samples are presented on the floor plans provided in Attachment B and the complete analytical laboratory report is provided in Attachment C.

#### **Conclusions and Next Steps**

Overall, the results of the June 2020 indoor air sampling support the conceptual site model and continue to demonstrate a stabilized interior condition with no significant risk to building occupants through potential inhalation pathways (all results well below the applicable exposure level). Analytical results from the indoor air samples collected reported PCBs at concentrations consistent with (or slightly lower than) the results from the 2018 and 2019 sampling events.

As such and given the Feasibility Study is still under review, it is proposed to continue with annual indoor air sampling during one event, to be conducted in June 2021. Consistent with the 2020 event and past results, no additional surface wipe sampling from interior surfaces is proposed. The indoor air locations will be selected consistent with previous events to include a minimum of one sample per floor for each building wing including samples from spaces with year-round occupancy. Following completion of the 2021 event, the results will be documented in a report and submitted to EPA. This report will include a recommendation for any additional monitoring activities.

If you have any comments, questions, or require further information, please do not hesitate to e-mail or call me at the number listed above.

Sincerely,

WOODARD & CURRAN INC.

George J. Franklin, CHMM

**Project Manager** 

Jeffrey A. Hamel, LSP, LEP

Senior Principal

cc: Gary Trombly, CTDEEP

Sal Morabito, Fairfield Public Schools

Enclosures: Table 1 – Summary of Indoor Air Sampling Locations and Total PCB Results

Attachment A – Graphical Presentation of Indoor Air Sampling Results

Attachment B – Floor Plans and Sample Locations Attachment C – Analytical Laboratory Reports



## Table 1

## Table 1 Summary of Indoor Air Sampling Results

#### Fairfield Ludlowe High School

						June 2019 Sample	Locations			August 2020	Sample Locations	
Building Wing	Area Grouping	Rooms	Applicable Indoor Air Exposure Level	June 2018 Sample Results (ng/m3)	Location	Sample ID	Sample Date	Total PCBs (ng/m³)	Location	Sample ID	Sample Date	Total PCBs (ng/m³)
	Administrative Areas (year	Admin Suite, Guidance Suite, PPT Suite, Media Area, House	355 ng/m <sup>3</sup>		Main Office Room 282 - 2nd Floor	FLHS-IAS-1008	6/20/2019	4.1				
	round occupancy)	Offices, Custodian Spaces	based on year round occupancy in Main Office (Room 282), Rooms 266/266A, and Room 285D	1 sample; 7.6 ng/m <sup>3</sup>	Custodian Workroom - 1st Floor	FLHS-IAS-1000	6/20/2019	10.6	Main Office	FLHS-IAS-009	8/18/2020	Non-Detect
1950 Area		1st Floor - Room 129, 127							Room 359	FLHS-IAS-017	8/18/2020	8.6
	Classrooms and Laboratories	2nd Floor - Wright Guidance Office, Room 221 3rd Floor - Rooms 315, 316, 324, 356, 357, 358, 359, 360	600 ng/m³ - 15 to 19 yr. old students 500 ng/m³ - students 19+ and adults	2 samples; 13.8 and 26.2 ng/m <sup>3</sup>	Room 315 - 3rd Floor Classroom	FLHS-IAS-1014	6/20/2019	39.3	Room 129	FLHS-IAS-003	8/18/2020	10.3
	Areas without former > 50 ppm Window Caulking	Transitory Spaces (gymnasium, hallways) and Rooms 150, 151, 152, 153	600 ng/m³ - 15 to 19 yr old students 500 ng/m³ - students 19+ and adults	1 sample; 106 ng/m³	East Wing; East Side Hallway - 1st Floor	FLHS-IAS-1003	6/20/2019	46	1st Floor 70's Hallway	FLHS-IAS-005	8/18/2020	19.4
		Lower Level - Rooms 002, 004			East Wing: Room 002 - Lower Level	FLHS-IAS-1005	6/20/2019	15.4	Room 149	FLHS-IAS-001	8/18/2020	Non-Detect
	Classrooms with former > 50 ppm Window Caulking (Note 1)	1st Floor - Rooms 145, 146, 147, 148, 149 2nd Floor - Rooms 243, 244, 249, 250, 251, 252, 253, 254, 255, 256, 257, 262	600 ng/m <sup>3</sup> - 15 to 19 yr. old students 500 ng/m <sup>3</sup> - students 19+ and adults	3 samples; 1.4 to 15.5 ng/m <sup>3</sup>	West Wing; Room 146 - 1st Floor	FLHS-IAS-1020	6/20/2019	8.5	Room 253	FLHS-IAS-012	8/18/2020	7.8
1971-1972 Area (no > 50 ppm paint present)		3rd Floor Rooms - 343, 344, 345,347, 349, 373, 375			West Wing; Room 347 - 3rd Floor	FLHS-IAS-1018	6/20/2019	108.3	Room 373	FLHS-IAS-016	8/18/2020	8.3
	Administrative and Support Rooms with former > 50 ppm Window Caulking <sup>(Note 1)</sup> (year round occupancy in some spaces)	1st Floor - Rooms 142, 142A 2nd Floor - 245 Suite, Room 246, 247 Suite, Room 248 3rd Floor Rooms - 342 Suite	Rooms 247D and 342C - 355 ng/m³ (yr. round occupancy)  Other Spaces - 600 ng/m³ - 15 to 19 yr. old students 500 ng/m³ - students 19+ and adults	1 sample; 15 ng/m³	West Wing; Room 247 Suite - 2nd Floor	FLHS-IAS-1011	6/20/2019	7	Room 342	FLHS-IAS-015	8/18/2020	10.6
	Areas without Pale Green Paint or former > 50 ppm Window Caulking (year round occupancy in some spaces)	Transitory Spaces (cafeteria, gymnasium, hallways) and Rooms without > 50 ppm paint or > 50 ppm caulking	Room 123 (PE Director Office) - 355 ng/m³ (yr. round occupancy)  Other Spaces - 600 ng/m³ - 15 to 19 yr. old students 500 ng/m³ - students 19+ and adults	1 sample; 8.0 ng/m³	East Wing; Room 125 - 1st Floor	FLHS-IAS-1002	6/20/2019	14.6	Cafeteria	FLHS-IAS-002	8/18/2020	9.4
					East Wing; Room 015 - Lower Level	FLHS-IAS-1006	6/20/2019	15.2	Room 121	FLHS-IAS-004	8/18/2020	8.8
	5 % 45 4 6	Lower Level - Rooms 015, 024, 030 1st Floor - Room 121, 122, 125, 126, 130, 133, Office Space,			West Wing; Kitchen Area - 1st Floor	FLHS-IAS-1001	6/20/2019	13.2	Room 202	FLHS-IAS-008	8/18/2020	67.5
	Rooms without Pale Green Paint and Containing former > 50 ppm Window Caulking (Note 1)	Kitchen Area 2nd Floor - Rooms 201, 202, 203, 204, 234, 235, 236, 237	600 ng/m³ - 15 to 19 yr. old students 500 ng/m³ - students 19+ and adults	3 samples; 24.5, 74, and 365.8 ng/m <sup>3</sup>	West Wing; Room 234 - 2nd Floor	FLHS-IAS-1010	6/20/2019	9	Room 235	FLHS-IAS-010	8/18/2020	44.5
1961-1962 Areas	50 ppm window Cauking	3rd Floor - Rooms 301, 302, 328, 329, 331, 333, 368, 369, 370, Office Suite 338			East Wing: Room 368 Offices - 3rd Floor	FLHS-IAS-1012	6/20/2019	46	Room 328	FLHS-IAS-014	8/18/2020	23.9
					West Wing; Room 333 - 3rd Floor	FLHS-IAS-1015	6/20/2019	13	Room 024	FLHS-IAS-019	8/18/2020	9.8
					East Wing; Room 115 - 1st Floor	FLHS-IAS-1004	6/20/2019	7	Room 115	FLHS-IAS-006	8/18/2020	23.6
	Rooms with Pale Green Paint	1st Floor - Room 115 and adjacent Storage 2nd Floor - Rooms 205, 211, 213, 214, 215, 220, 223, 224,			West Wing; Room 227 Classroom - 2nd Floor	FLHS-IAS-1009	6/20/2019	32	Room 214	FLHS-IAS-007	8/18/2020	79.6
	and Containing former > 50 ppm Window Caulking (Note 1)	205, 226, 227, 228, 230, 232, 233, and Nurses Suite 3rd Floor - Rooms 303, 304, 305, 306, 312, 313, 314, 317,	600 ng/m <sup>3</sup> - 15 to 19 yr. old students 500 ng/m <sup>3</sup> - students 19+ and adults	7 samples; 22 ng/m³ to 215 ng/m³	East Wing; Room 213 Chemistry Lab - 2nd Floor	FLHS-IAS-1007	6/20/2019	56	Room 233	FLHS-IAS-011	8/18/2020	56.5
	,,	318, 319, 320 ,321, 322, 324, 325, 326, 327			West Wing; Room 324 Classroom - 3rd Floor	FLHS-IAS-1017	6/20/2019	119	Room 319	FLHS-IAS-013	8/18/2020	80.8
					East Wing; Room 303 - 3rd Floor	FLHS-IAS-1013	6/20/2019	ND (< 5.0)	Room 305	FLHS-IAS-018	8/18/2020	24.3
Ambient/ Outside	N/A	N/A	Not Applicable - Ambient	3 samples; non-detect (<4.7 and <5.3 ng/m³) and 3.4 ng/m³	Western Courtyard	FLHS-IAS-1019	6/20/2019	ND (<5.0)	Ambient	FLHS-IAS-020	8/18/2020	Non-Detect

Notes:

1. All > 50 ppm caulking was removed during the 2017 and 2018 window replacement/abatement activities.

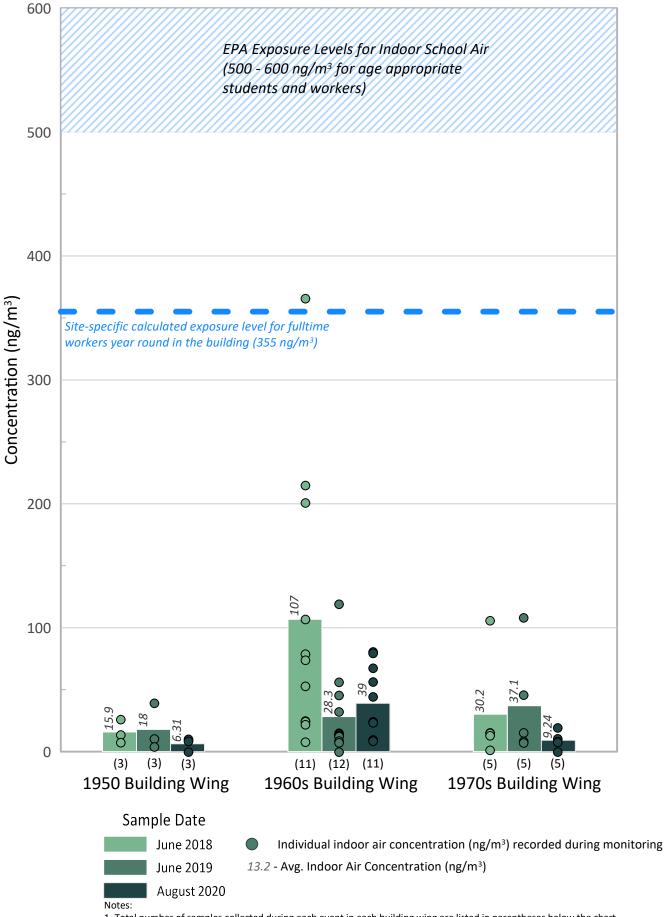
Air samples to be collected in accordance with USEPA Compendium Method TO-10A over a minimum of 6 hours and submitted to the laboratory for PCB homolog analysis.

Total PCB concentration is the total PCB homologs reported by the laboratory (ng/cartridge) corrected for the sample volume.



# ATTACHMENT A: GRAPHICAL REPRESENTATION OF PREVIOUS INDOOR AIR SAMPLING RESULTS

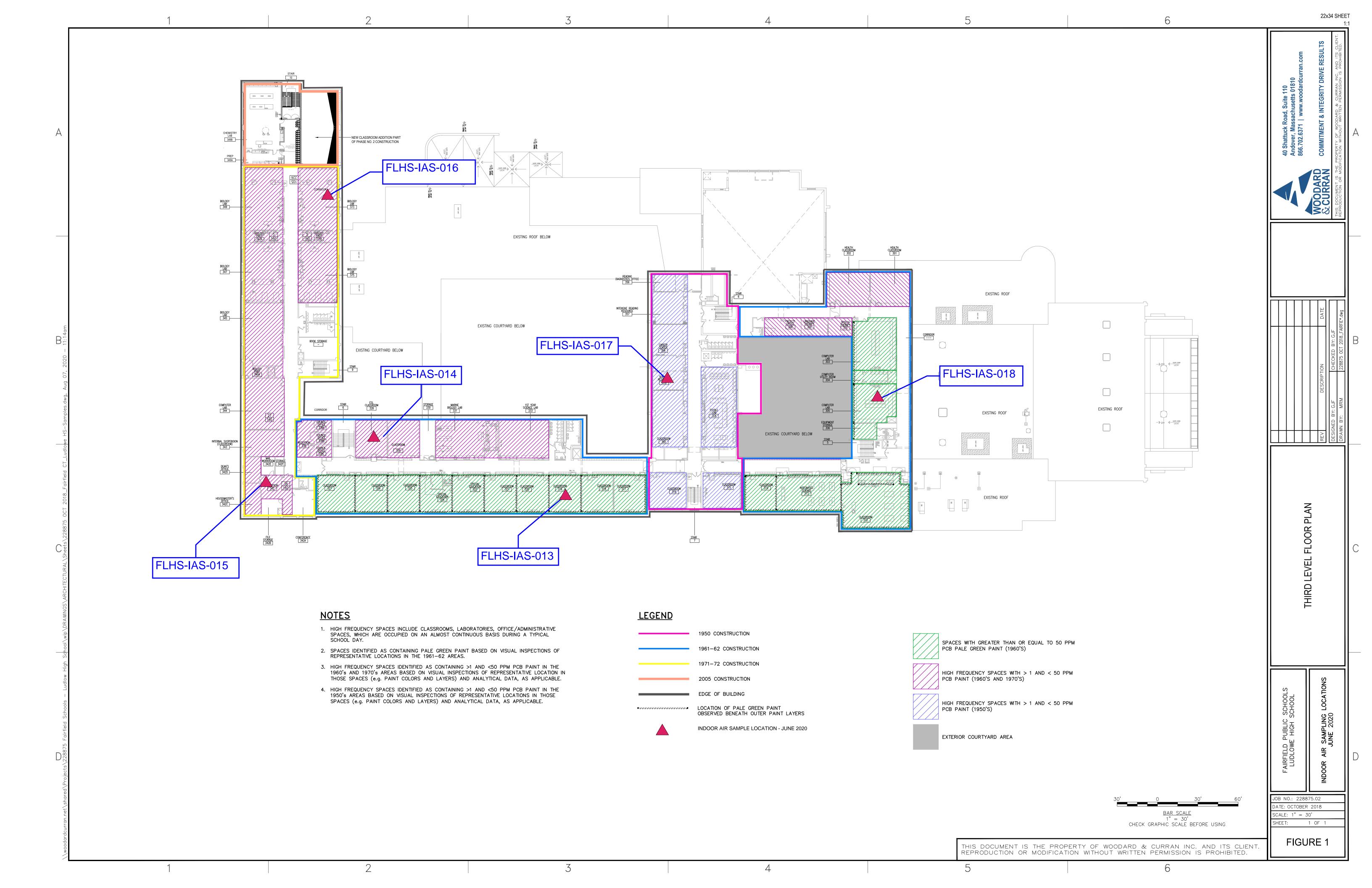
### **PCBs in Indoor Air - FLHS**

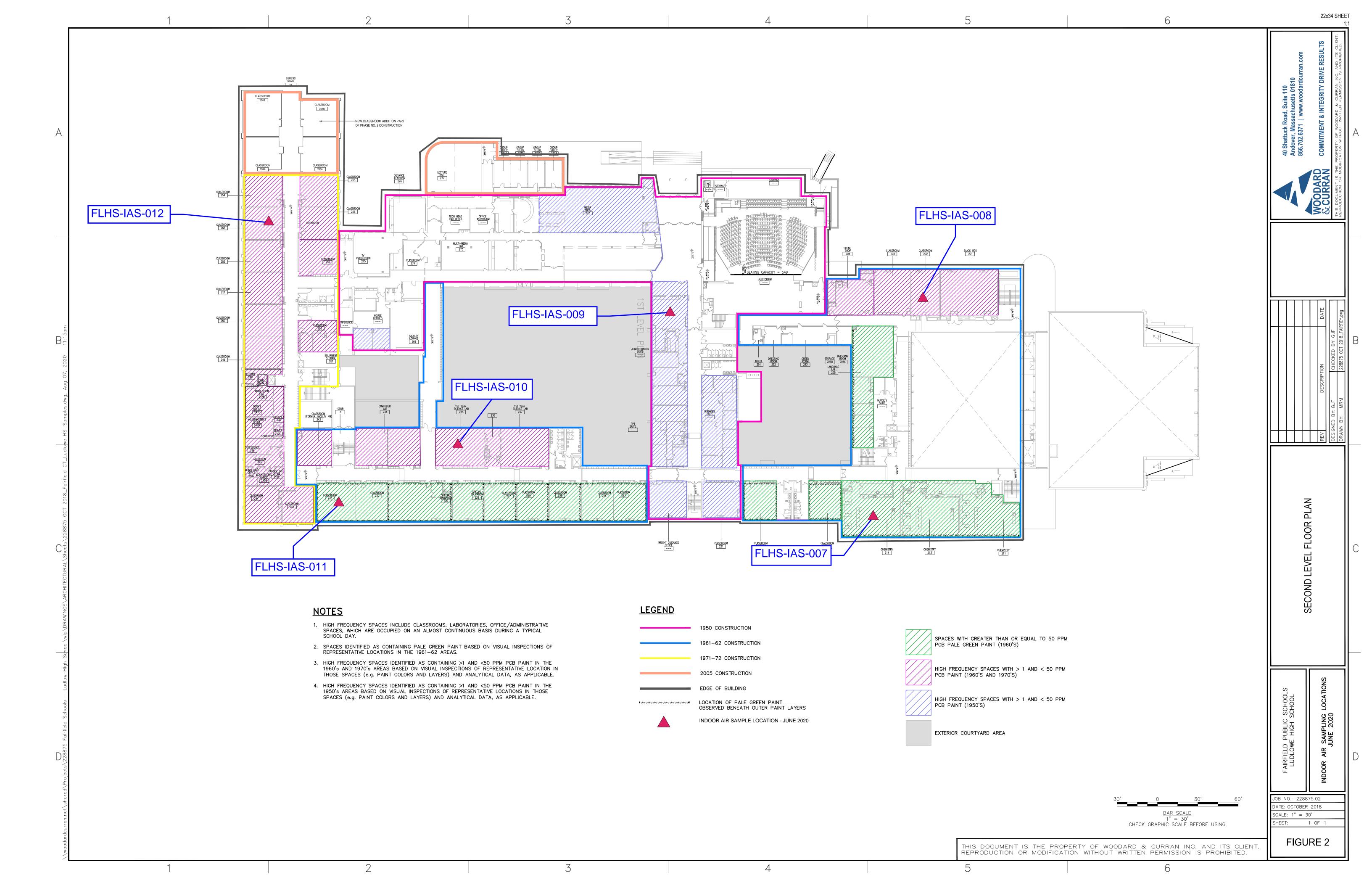


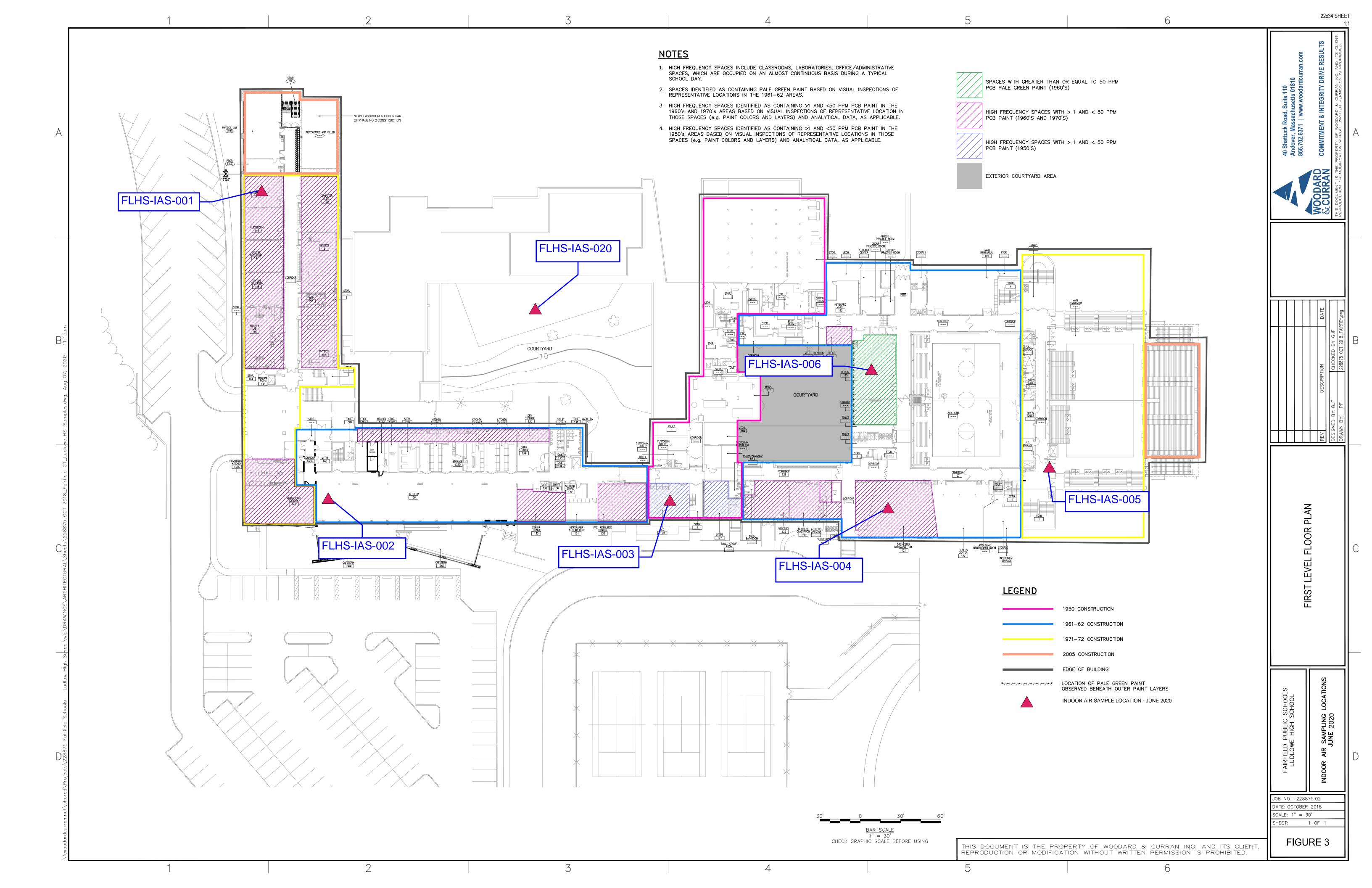
- 1. Total number of samples collected during each event in each building wing are listed in parentheses below the chart.
- 2. Future monitoring events will be conducted annually in June.

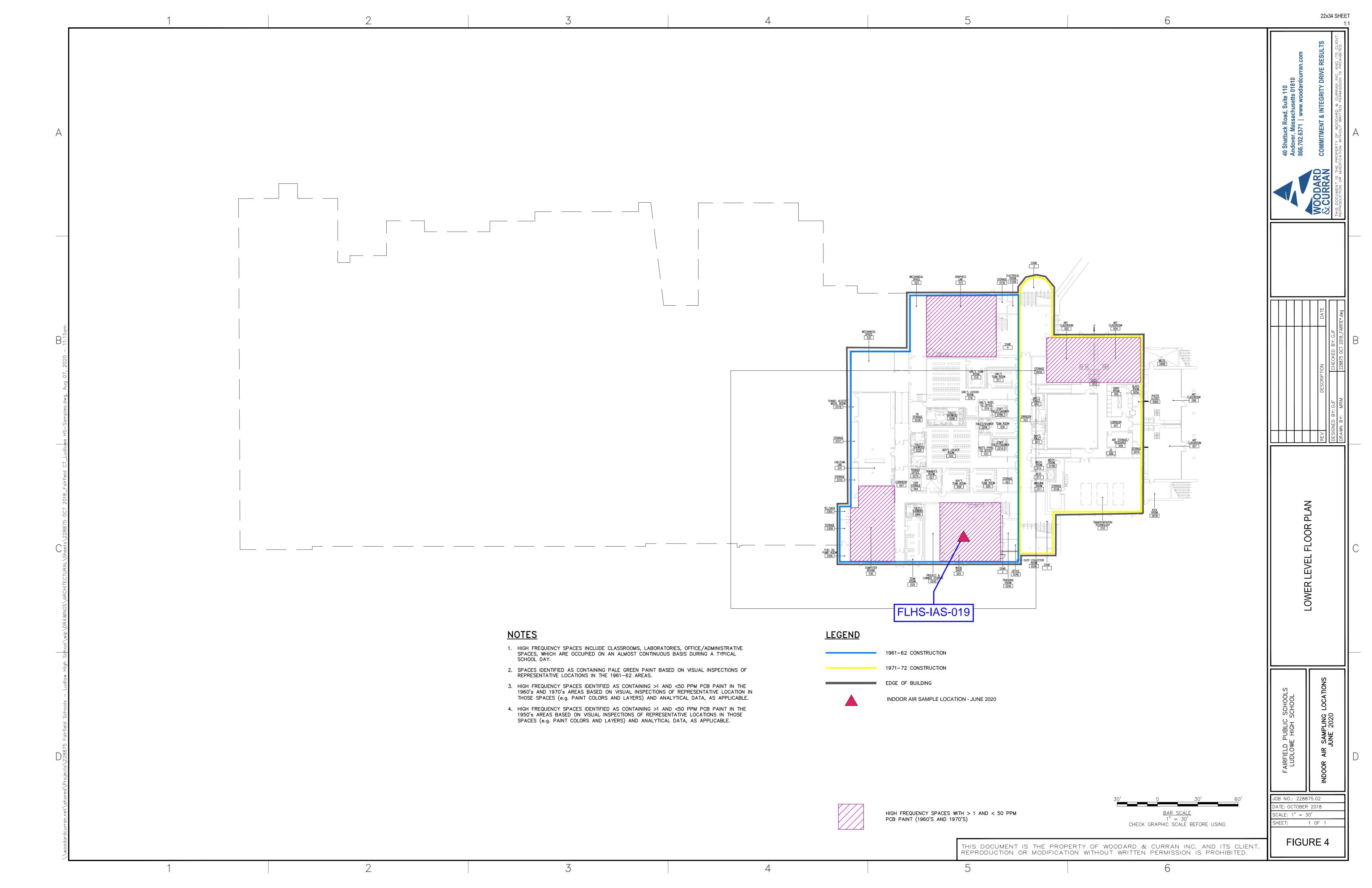


## ATTACHMENT B: FLOOR PLANS AND SAMPLE LOCATIONS











## ATTACHMENT C: ANALYTICAL LABORATORY REPORTS



August 31, 2020

George Franklin Woodard & Curran - CT 213 Court Street., 4th Floor Middletown, CT 06457

Project Location: Fairfield, CT

Client Job Number: Project Number: 228875

Laboratory Work Order Number: 20H1022

Meghan S. Kelley

Enclosed are results of analyses for samples received by the laboratory on August 19, 2020. If you have any questions concerning this report, please feel free to contact me.

Sincerely,

Meghan E. Kelley Project Manager

## Table of Contents

Sample Summary	3
Case Narrative	4
Sample Results	5
Sample Preparation Information	25
QC Data	26
PCB Homologues by GC/MS with Soxhlet Extraction	26
B265081	26
Flag/Qualifier Summary	27
Internal standard Area & RT Summary	28
Continuing Calibration Check	30
Certifications	31
Chain of Custody/Sample Receipt	32



Woodard & Curran - CT 213 Court Street., 4th Floor Middletown, CT 06457 ATTN: George Franklin

PURCHASE ORDER NUMBER:

REPORT DATE: 8/31/2020

PROJECT NUMBER: 228875

#### ANALYTICAL SUMMARY

WORK ORDER NUMBER: 20H1022

The results of analyses performed on the following samples submitted to the CON-TEST Analytical Laboratory are found in this report.

PROJECT LOCATION: Fairfield, CT

FIELD SAMPLE #	LAB ID:	MATRIX	SAMPLE DESCRIPTION	TEST	SUB LAB
FLHS-IAS-01	20H1022-01	Indoor air		TO-10A/EPA 680	
EL HE LA C 02	20111022 02			Modified TO-10A/EPA 680	
FLHS-IAS-02	20H1022-02	Indoor air		Modified	
FLHS-IAS-03	20H1022-03	Indoor air		TO-10A/EPA 680	
	20111022 03	muoor un		Modified	
FLHS-IAS-04	20H1022-04	Indoor air		TO-10A/EPA 680	
				Modified	
FLHS-IAS-05	20H1022-05	Indoor air		TO-10A/EPA 680	
				Modified	
FLHS-IAS-06	20H1022-06	Indoor air		TO-10A/EPA 680	
FLHC LAC 07	20111022 07	T 1 .		Modified TO-10A/EPA 680	
FLHS-IAS-07	20H1022-07	Indoor air		Modified	
FLHS-IAS-08	20H1022-08	Indoor air		TO-10A/EPA 680	
	20111022 00	muoor un		Modified	
FLHS-IAS-09	20H1022-09	Indoor air		TO-10A/EPA 680	
				Modified	
FLHS-IAS-10	20H1022-10	Indoor air		TO-10A/EPA 680	
				Modified	
FLHS-IAS-11	20H1022-11	Indoor air		TO-10A/EPA 680	
FLHC LAC 12	20111022 12	T 1 .		Modified TO-10A/EPA 680	
FLHS-IAS-12	20H1022-12	Indoor air		Modified	
FLHS-IAS-13	20H1022-13	Indoor air		TO-10A/EPA 680	
TENS INS 13	20111022 13	maoor un		Modified	
FLHS-IAS-14	20H1022-14	Indoor air		TO-10A/EPA 680	
				Modified	
FLHS-IAS-15	20H1022-15	Indoor air		TO-10A/EPA 680	
				Modified	
FLHS-IAS-16	20H1022-16	Indoor air		TO-10A/EPA 680 Modified	
ELUCIAC 17	20111022 17	Indoorair		TO-10A/EPA 680	
FLHS-IAS-17	20H1022-17	Indoor air		Modified	
FLHS-IAS-18	20H1022-18	Indoor air		TO-10A/EPA 680	
	<b></b> •v			Modified	
FLHS-IAS-19	20H1022-19	Indoor air		TO-10A/EPA 680	
				Modified	
FLHS-IAS-20	20H1022-20	Indoor air		TO-10A/EPA 680	
				Modified	



#### CASE NARRATIVE SUMMARY

All reported results are within defined laboratory quality control objectives unless listed below or otherwise qualified in this report.

#### TO-10A/EPA 680 Modified

#### Qualifications:

В

Analyte is found in the associated laboratory blank as well as in the sample.

#### Analyte & Samples(s) Qualified:

#### Dichlorobiphenyls

20H1022-08[FLHS-IAS-08], 20H1022-13[FLHS-IAS-13], B265081-BS1, B265081-BSD1

#### Total Polychlorinated biphenyls

20H1022-02[FLHS-IAS-02], 20H1022-03[FLHS-IAS-03], 20H1022-04[FLHS-IAS-04], 20H1022-05[FLHS-IAS-05], 20H1022-06[FLHS-IAS-06], 20H1022-07[FLHS-IAS-07], 20H1022-08[FLHS-IAS-08], 20H1022-10[FLHS-IAS-10], 20H1022-11[FLHS-IAS-11], 20H1022-12[FLHS-IAS-12], 20H1022-13[FLHS-IAS-13], 20H1022-14[FLHS-IAS-14], 20H1022-15[FLHS-IAS-15], 20H1022-16[FLHS-IAS-16], 20H1022-17[FLHS-IAS-17], 20H1022-18[FLHS-IAS-18], 20H1022-19[FLHS-IAS-19]

B-05

Data is not affected by elevated level in laboratory blank since sample(s) result is "Not Detected".

#### Analyte & Samples(s) Qualified:

#### Dichlorobiphenyls

 $20H1022-01[FLHS-IAS-01], 20H1022-02[FLHS-IAS-02], 20H1022-03[FLHS-IAS-03], 20H1022-04[FLHS-IAS-04], 20H1022-05[FLHS-IAS-05], \\ 20H1022-06[FLHS-IAS-06], 20H1022-07[FLHS-IAS-07], 20H1022-09[FLHS-IAS-09], 20H1022-10[FLHS-IAS-10], 20H1022-11[FLHS-IAS-11], \\ 20H1022-12[FLHS-IAS-12], 20H1022-14[FLHS-IAS-14], 20H1022-15[FLHS-IAS-15], 20H1022-16[FLHS-IAS-16], 20H1022-17[FLHS-IAS-17], \\ 20H1022-18[FLHS-IAS-18], 20H1022-19[FLHS-IAS-19], 20H1022-20[FLHS-IAS-20]$ 

 $The \ results \ of \ analyses \ reported \ only \ relate \ to \ samples \ submitted \ to \ the \ Con-Test \ Analytical \ Laboratory \ for \ testing.$ 

I certify that the analyses listed above, unless specifically listed as subcontracted, if any, were performed under my direction according to the approved methodologies listed in this document, and that based upon my inquiry of those individuals immediately responsible for obtaining the information, the material contained in this report is, to the best of my knowledge and belief, accurate and complete.

Lisa A. Worthington
Technical Representative

Jua Watshington



#### ANALYTICAL RESULTS

Project Location: Fairfield, CT Date Received: 8/19/2020 Sample Description/Location: Sub Description/Location: Work Order: 20H1022

Field Sample #: FLHS-IAS-01 Sample ID: 20H1022-01

Sample Matrix: Indoor air Sampled: 8/18/2020 13:32 Flow Controller ID: Sample Type: Air Volume L: 918

#### TO-10A/EPA 680 Modified

	Tota	l μg		ug/	m3		Date/Time	
Analyte	Results	RL	Flag/Qual	Results	RL	Dilution	Analyzed	Analyst
Monochlorobiphenyls	ND	0.0010		ND	0.0011	1	8/27/20 12:00	CLA
Dichlorobiphenyls	ND	0.0010	B-05	ND	0.0011	1	8/27/20 12:00	CLA
Trichlorobiphenyls	ND	0.0020		ND	0.0022	1	8/27/20 12:00	CLA
Tetrachlorobiphenyls	ND	0.0020		ND	0.0022	1	8/27/20 12:00	CLA
Pentachlorobiphenyls	ND	0.0020		ND	0.0022	1	8/27/20 12:00	CLA
Hexachlorobiphenyls	ND	0.0020		ND	0.0022	1	8/27/20 12:00	CLA
Heptachlorobiphenyls	ND	0.0030		ND	0.0033	1	8/27/20 12:00	CLA
Octachlorobiphenyls	ND	0.0030		ND	0.0033	1	8/27/20 12:00	CLA
Nonachlorobiphenyls	ND	0.0050		ND	0.0054	1	8/27/20 12:00	CLA
Decachlorobiphenyl	ND	0.0050		ND	0.0054	1	8/27/20 12:00	CLA
Total Polychlorinated biphenyls	0.0			0		1	8/27/20 12:00	CLA
Surrogates	% Recov	very		% RE	C Limits			

Tetrachloro-m-xylene 86.5 50-125 8/27/20 12:00



#### ANALYTICAL RESULTS

Project Location: Fairfield, CT Date Received: 8/19/2020 Sample Description/Location: Sub Description/Location: Work Order: 20H1022

Field Sample #: FLHS-IAS-02 Sample ID: 20H1022-02

Sample Matrix: Indoor air Sampled: 8/18/2020 13:45 Flow Controller ID: Sample Type: Air Volume L: 904.3

#### TO-10A/EPA 680 Modified

	Tota	ıl μg		ug/	m3		Date/Time	
Analyte	Results	RL	Flag/Qual	Results	RL	Dilution	Analyzed	Analyst
Monochlorobiphenyls	ND	0.0010		ND	0.0011	1	8/27/20 12:38	CLA
Dichlorobiphenyls	ND	0.0010	B-05	ND	0.0011	1	8/27/20 12:38	CLA
Trichlorobiphenyls	ND	0.0020		ND	0.0022	1	8/27/20 12:38	CLA
Tetrachlorobiphenyls	0.0038	0.0020		0.0042	0.0022	1	8/27/20 12:38	CLA
Pentachlorobiphenyls	0.0044	0.0020		0.0049	0.0022	1	8/27/20 12:38	CLA
Hexachlorobiphenyls	ND	0.0020		ND	0.0022	1	8/27/20 12:38	CLA
Heptachlorobiphenyls	ND	0.0030		ND	0.0033	1	8/27/20 12:38	CLA
Octachlorobiphenyls	ND	0.0030		ND	0.0033	1	8/27/20 12:38	CLA
Nonachlorobiphenyls	ND	0.0050		ND	0.0055	1	8/27/20 12:38	CLA
Decachlorobiphenyl	ND	0.0050		ND	0.0055	1	8/27/20 12:38	CLA
Total Polychlorinated biphenyls	0.0082		В	0.0091		1	8/27/20 12:38	CLA
Surrogates	% Reco	very		% RE	C Limits			

Tetrachloro-m-xylene 85.7 50-125 8/27/20 12:38



#### ANALYTICAL RESULTS

Project Location: Fairfield, CT Date Received: 8/19/2020

Sample Description/Location: Sub Description/Location:

Work Order: 20H1022

Field Sample #: FLHS-IAS-03 Sample ID: 20H1022-03

Sample Matrix: Indoor air Flow Controller ID: Sampled: 8/18/2020 13:59 Sample Type: Air Volume L: 972

#### TO-10A/EPA 680 Modified

	Tota	l μg		ug/	m3		Date/Time	
Analyte	Results	RL	Flag/Qual	Results	RL	Dilution	Analyzed	Analyst
Monochlorobiphenyls	ND	0.0010		ND	0.001	1	8/27/20 13:15	CLA
Dichlorobiphenyls	ND	0.0010	B-05	ND	0.001	1	8/27/20 13:15	CLA
Trichlorobiphenyls	ND	0.0020		ND	0.0021	1	8/27/20 13:15	CLA
Tetrachlorobiphenyls	0.0055	0.0020		0.0057	0.0021	1	8/27/20 13:15	CLA
Pentachlorobiphenyls	0.0042	0.0020		0.0043	0.0021	1	8/27/20 13:15	CLA
Hexachlorobiphenyls	ND	0.0020		ND	0.0021	1	8/27/20 13:15	CLA
Heptachlorobiphenyls	ND	0.0030		ND	0.0031	1	8/27/20 13:15	CLA
Octachlorobiphenyls	ND	0.0030		ND	0.0031	1	8/27/20 13:15	CLA
Nonachlorobiphenyls	ND	0.0050		ND	0.0051	1	8/27/20 13:15	CLA
Decachlorobiphenyl	ND	0.0050		ND	0.0051	1	8/27/20 13:15	CLA
Total Polychlorinated biphenyls	0.0097		В	0.01		1	8/27/20 13:15	CLA
Surrogates	% Recov	/ery		% RE	C Limits			
Tetrachloro-m-xylene		82.7		50	-125		8/27/20 13:15	



#### ANALYTICAL RESULTS

Project Location: Fairfield, CT Date Received: 8/19/2020

Sample Description/Location: Sub Description/Location:

Work Order: 20H1022

Field Sample #: FLHS-IAS-04 Sample ID: 20H1022-04

Sample Matrix: Indoor air Sampled: 8/18/2020 14:05 Flow Controller ID: Sample Type: Air Volume L: 918

#### TO-10A/EPA 680 Modified

	Tota	ıl µg		ug/	m3		Date/Time	
Analyte	Results	RL	Flag/Qual	Results	RL	Dilution	Analyzed	Analyst
Monochlorobiphenyls	ND	0.0010		ND	0.0011	1	8/27/20 13:53	CLA
Dichlorobiphenyls	ND	0.0010	B-05	ND	0.0011	1	8/27/20 13:53	CLA
Trichlorobiphenyls	ND	0.0020		ND	0.0022	1	8/27/20 13:53	CLA
Tetrachlorobiphenyls	0.0032	0.0020		0.0034	0.0022	1	8/27/20 13:53	CLA
Pentachlorobiphenyls	0.0046	0.0020		0.005	0.0022	1	8/27/20 13:53	CLA
Hexachlorobiphenyls	ND	0.0020		ND	0.0022	1	8/27/20 13:53	CLA
Heptachlorobiphenyls	ND	0.0030		ND	0.0033	1	8/27/20 13:53	CLA
Octachlorobiphenyls	ND	0.0030		ND	0.0033	1	8/27/20 13:53	CLA
Nonachlorobiphenyls	ND	0.0050		ND	0.0054	1	8/27/20 13:53	CLA
Decachlorobiphenyl	ND	0.0050		ND	0.0054	1	8/27/20 13:53	CLA
Total Polychlorinated biphenyls	0.0078		В	0.0085		1	8/27/20 13:53	CLA
Surrogates	% Reco	very		% RE	C Limits			

77.7 8/27/20 13:53 Tetrachloro-m-xylene 50-125



#### ANALYTICAL RESULTS

Project Location: Fairfield, CT Date Received: 8/19/2020 Sample Description/Location: Sub Description/Location: Work Order: 20H1022

Field Sample #: FLHS-IAS-05 Sample ID: 20H1022-05

Sample Matrix: Indoor air Sampled: 8/18/2020 14:07 Flow Controller ID: Sample Type: Air Volume L: 906.5

#### TO-10A/EPA 680 Modified

	Tota	ıl µg		ug/	m3		Date/Time	
Analyte	Results	RL	Flag/Qual	Results	RL	Dilution	Analyzed	Analyst
Monochlorobiphenyls	ND	0.0010		ND	0.0011	1	8/27/20 14:30	CLA
Dichlorobiphenyls	ND	0.0010	B-05	ND	0.0011	1	8/27/20 14:30	CLA
Trichlorobiphenyls	ND	0.0020		ND	0.0022	1	8/27/20 14:30	CLA
Tetrachlorobiphenyls	0.0070	0.0020		0.0077	0.0022	1	8/27/20 14:30	CLA
Pentachlorobiphenyls	0.010	0.0020		0.011	0.0022	1	8/27/20 14:30	CLA
Hexachlorobiphenyls	ND	0.0020		ND	0.0022	1	8/27/20 14:30	CLA
Heptachlorobiphenyls	ND	0.0030		ND	0.0033	1	8/27/20 14:30	CLA
Octachlorobiphenyls	ND	0.0030		ND	0.0033	1	8/27/20 14:30	CLA
Nonachlorobiphenyls	ND	0.0050		ND	0.0055	1	8/27/20 14:30	CLA
Decachlorobiphenyl	ND	0.0050		ND	0.0055	1	8/27/20 14:30	CLA
Total Polychlorinated biphenyls	0.017		В	0.019		1	8/27/20 14:30	CLA
Surrogates	% Reco	very		% RE	C Limits			

Tetrachloro-m-xylene 90.6 50-125 8/27/20 14:30



#### ANALYTICAL RESULTS

Project Location: Fairfield, CT Date Received: 8/19/2020 Sample Description/Location: Sub Description/Location: Work Order: 20H1022

Field Sample #: FLHS-IAS-06 Sample ID: 20H1022-06

Sample Matrix: Indoor air Sampled: 8/18/2020 14:14 Flow Controller ID: Sample Type: Air Volume L: 918.7

#### TO-10A/EPA 680 Modified

	Tota	l μg		ug/	m3		Date/Time	
Analyte	Results	RL	Flag/Qual	Results	RL	Dilution	Analyzed	Analyst
Monochlorobiphenyls	ND	0.0010		ND	0.0011	1	8/27/20 15:07	CLA
Dichlorobiphenyls	ND	0.0010	B-05	ND	0.0011	1	8/27/20 15:07	CLA
Trichlorobiphenyls	ND	0.0020		ND	0.0022	1	8/27/20 15:07	CLA
Tetrachlorobiphenyls	0.0084	0.0020		0.0092	0.0022	1	8/27/20 15:07	CLA
Pentachlorobiphenyls	0.013	0.0020		0.014	0.0022	1	8/27/20 15:07	CLA
Hexachlorobiphenyls	ND	0.0020		ND	0.0022	1	8/27/20 15:07	CLA
Heptachlorobiphenyls	ND	0.0030		ND	0.0033	1	8/27/20 15:07	CLA
Octachlorobiphenyls	ND	0.0030		ND	0.0033	1	8/27/20 15:07	CLA
Nonachlorobiphenyls	ND	0.0050		ND	0.0054	1	8/27/20 15:07	CLA
Decachlorobiphenyl	ND	0.0050		ND	0.0054	1	8/27/20 15:07	CLA
Total Polychlorinated biphenyls	0.021		В	0.023		1	8/27/20 15:07	CLA
Surrogates	% Reco	/ery		% RE	C Limits			
Tetrachloro-m-xylene		84.6		50	-125		8/27/20 15:07	



#### ANALYTICAL RESULTS

Project Location: Fairfield, CT Date Received: 8/19/2020 Sample Description/Location: Sub Description/Location: Work Order: 20H1022

Field Sample #: FLHS-IAS-07 Sample ID: 20H1022-07

Sample Matrix: Indoor air Sampled: 8/18/2020 14:27 Flow Controller ID: Sample Type: Air Volume L: 908.5

#### TO-10A/EPA 680 Modified

	Tota	ıl μg		ug/	m3		Date/Time	
Analyte	Results	RL	Flag/Qual	Results	RL	Dilution	Analyzed	Analyst
Monochlorobiphenyls	ND	0.0010		ND	0.0011	1	8/27/20 15:44	CLA
Dichlorobiphenyls	ND	0.0010	B-05	ND	0.0011	1	8/27/20 15:44	CLA
Trichlorobiphenyls	0.0021	0.0020		0.0023	0.0022	1	8/27/20 15:44	CLA
Tetrachlorobiphenyls	0.021	0.0020		0.023	0.0022	1	8/27/20 15:44	CLA
Pentachlorobiphenyls	0.045	0.0020		0.049	0.0022	1	8/27/20 15:44	CLA
Hexachlorobiphenyls	0.0028	0.0020		0.0031	0.0022	1	8/27/20 15:44	CLA
Heptachlorobiphenyls	ND	0.0030		ND	0.0033	1	8/27/20 15:44	CLA
Octachlorobiphenyls	ND	0.0030		ND	0.0033	1	8/27/20 15:44	CLA
Nonachlorobiphenyls	ND	0.0050		ND	0.0055	1	8/27/20 15:44	CLA
Decachlorobiphenyl	ND	0.0050		ND	0.0055	1	8/27/20 15:44	CLA
Total Polychlorinated biphenyls	0.070		В	0.077		1	8/27/20 15:44	CLA
Surrogates	% Reco	very		% RE	C Limits			

Tetrachloro-m-xylene 86.0 50-125 8/27/20 15:44



#### ANALYTICAL RESULTS

Project Location: Fairfield, CT Date Received: 8/19/2020 Sample Description/Location: Sub Description/Location: Work Order: 20H1022

Field Sample #: FLHS-IAS-08 Sample ID: 20H1022-08

Sample Matrix: Indoor air Sampled: 8/18/2020 14:31 Flow Controller ID: Sample Type: Air Volume L: 919.3

#### TO-10A/EPA 680 Modified

	Tota	al μg		ug/	m3		Date/Time	
Analyte	Results	RL	Flag/Qual	Results	RL	Dilution	Analyzed	Analyst
Monochlorobiphenyls	0.0021	0.0010		0.0023	0.0011	1	8/27/20 16:22	CLA
Dichlorobiphenyls	0.0020	0.0010	В	0.0022	0.0011	1	8/27/20 16:22	CLA
Trichlorobiphenyls	0.0088	0.0020		0.0095	0.0022	1	8/27/20 16:22	CLA
Tetrachlorobiphenyls	0.012	0.0020		0.013	0.0022	1	8/27/20 16:22	CLA
Pentachlorobiphenyls	0.019	0.0020		0.020	0.0022	1	8/27/20 16:22	CLA
Hexachlorobiphenyls	0.016	0.0020		0.018	0.0022	1	8/27/20 16:22	CLA
Heptachlorobiphenyls	ND	0.0030		ND	0.0033	1	8/27/20 16:22	CLA
Octachlorobiphenyls	ND	0.0030		ND	0.0033	1	8/27/20 16:22	CLA
Nonachlorobiphenyls	ND	0.0050		ND	0.0054	1	8/27/20 16:22	CLA
Decachlorobiphenyl	ND	0.0050		ND	0.0054	1	8/27/20 16:22	CLA
Total Polychlorinated biphenyls	0.060		В	0.065		1	8/27/20 16:22	CLA
Surrogates	% Reco	very		% RE	C Limits			

Tetrachloro-m-xylene 86.7 50-125 8/27/20 16:22



#### ANALYTICAL RESULTS

Project Location: Fairfield, CT Date Received: 8/19/2020 Sample Description/Location: Sub Description/Location: Work Order: 20H1022

Field Sample #: FLHS-IAS-09 Sample ID: 20H1022-09

Sample Matrix: Indoor air Flow Controller ID:
Sampled: 8/18/2020 14:40 Sample Type:
Air Volume L: 914.6

#### TO-10A/EPA 680 Modified

	Tota	ıl µg		ug/	m3		Date/Time	
Analyte	Results	RL	Flag/Qual	Results	RL	Dilution	Analyzed	Analyst
Monochlorobiphenyls	ND	0.0010		ND	0.0011	1	8/27/20 17:00	CLA
Dichlorobiphenyls	ND	0.0010	B-05	ND	0.0011	1	8/27/20 17:00	CLA
Trichlorobiphenyls	ND	0.0020		ND	0.0022	1	8/27/20 17:00	CLA
Tetrachlorobiphenyls	ND	0.0020		ND	0.0022	1	8/27/20 17:00	CLA
Pentachlorobiphenyls	ND	0.0020		ND	0.0022	1	8/27/20 17:00	CLA
Hexachlorobiphenyls	ND	0.0020		ND	0.0022	1	8/27/20 17:00	CLA
Heptachlorobiphenyls	ND	0.0030		ND	0.0033	1	8/27/20 17:00	CLA
Octachlorobiphenyls	ND	0.0030		ND	0.0033	1	8/27/20 17:00	CLA
Nonachlorobiphenyls	ND	0.0050		ND	0.0055	1	8/27/20 17:00	CLA
Decachlorobiphenyl	ND	0.0050		ND	0.0055	1	8/27/20 17:00	CLA
Total Polychlorinated biphenyls	0.0			0		1	8/27/20 17:00	CLA
Surrogates	% Reco	very		% RE	C Limits			
Tetrachloro-m-xylene		84.0		50	-125		8/27/20 17:00	



#### ANALYTICAL RESULTS

Project Location: Fairfield, CT Date Received: 8/19/2020 Sample Description/Location: Sub Description/Location: Work Order: 20H1022

Field Sample #: FLHS-IAS-10 Sample ID: 20H1022-10

Sample Matrix: Indoor air Sampled: 8/18/2020 14:45 Flow Controller ID: Sample Type: Air Volume L: 903.1

#### TO-10A/EPA 680 Modified

	Tota	ıl μg		ug/	m3		Date/Time	
Analyte	Results	RL	Flag/Qual	Results	RL	Dilution	Analyzed	Analyst
Monochlorobiphenyls	ND	0.0010		ND	0.0011	1	8/27/20 17:37	CLA
Dichlorobiphenyls	ND	0.0010	B-05	ND	0.0011	1	8/27/20 17:37	CLA
Trichlorobiphenyls	ND	0.0020		ND	0.0022	1	8/27/20 17:37	CLA
Tetrachlorobiphenyls	0.017	0.0020		0.019	0.0022	1	8/27/20 17:37	CLA
Pentachlorobiphenyls	0.021	0.0020		0.023	0.0022	1	8/27/20 17:37	CLA
Hexachlorobiphenyls	ND	0.0020		ND	0.0022	1	8/27/20 17:37	CLA
Heptachlorobiphenyls	ND	0.0030		ND	0.0033	1	8/27/20 17:37	CLA
Octachlorobiphenyls	ND	0.0030		ND	0.0033	1	8/27/20 17:37	CLA
Nonachlorobiphenyls	ND	0.0050		ND	0.0055	1	8/27/20 17:37	CLA
Decachlorobiphenyl	ND	0.0050		ND	0.0055	1	8/27/20 17:37	CLA
Total Polychlorinated biphenyls	0.039		В	0.043		1	8/27/20 17:37	CLA
Surrogates	% Reco	very		% RE	C Limits			

Tetrachloro-m-xylene 91.3 50-125 8/27/20 17:37



#### ANALYTICAL RESULTS

Project Location: Fairfield, CT Date Received: 8/19/2020 Sample Description/Location: Sub Description/Location: Work Order: 20H1022

Field Sample #: FLHS-IAS-11 Sample ID: 20H1022-11

Sample Matrix: Indoor air Sampled: 8/18/2020 14:51 Flow Controller ID: Sample Type: Air Volume L: 929.9

#### TO-10A/EPA 680 Modified

	Tota	ıl μg		ug/	m3		Date/T	ime	
Analyte	Results	RL	Flag/Qual	Results	RL	Dilutio	n Analy	zed	Analyst
Monochlorobiphenyls	ND	0.0010		ND	0.0011	1	8/28/20	9:02	CLA
Dichlorobiphenyls	ND	0.0010	B-05	ND	0.0011	1	8/28/20	9:02	CLA
Trichlorobiphenyls	ND	0.0020		ND	0.0022	1	8/28/20	9:02	CLA
Tetrachlorobiphenyls	0.019	0.0020		0.021	0.0022	1	8/28/20	9:02	CLA
Pentachlorobiphenyls	0.027	0.0020		0.029	0.0022	1	8/28/20	9:02	CLA
Hexachlorobiphenyls	0.0044	0.0020		0.0047	0.0022	1	8/28/20	9:02	CLA
Heptachlorobiphenyls	ND	0.0030		ND	0.0032	1	8/28/20	9:02	CLA
Octachlorobiphenyls	ND	0.0030		ND	0.0032	1	8/28/20	9:02	CLA
Nonachlorobiphenyls	ND	0.0050		ND	0.0054	1	8/28/20	9:02	CLA
Decachlorobiphenyl	ND	0.0050		ND	0.0054	1	8/28/20	9:02	CLA
Total Polychlorinated biphenyls	0.051		В	0.055		1	8/28/20	9:02	CLA
Surrogates	% Reco	very		% RE	C Limits				

Tetrachloro-m-xylene 94.1 50-125 8/28/20 9:02



#### ANALYTICAL RESULTS

Project Location: Fairfield, CT Date Received: 8/19/2020 Sample Description/Location: Sub Description/Location: Work Order: 20H1022

Field Sample #: FLHS-IAS-12 Sample ID: 20H1022-12

Sample Matrix: Indoor air Sampled: 8/18/2020 14:56 Flow Controller ID: Sample Type: Air Volume L: 921.1

#### TO-10A/EPA 680 Modified

	Tota	ıl μg		ug/	m3		Date/Time	
Analyte	Results	RL	Flag/Qual	Results	RL	Dilution	Analyzed	Analyst
Monochlorobiphenyls	ND	0.0010		ND	0.0011	1	8/28/20 9:40	CLA
Dichlorobiphenyls	ND	0.0010	B-05	ND	0.0011	1	8/28/20 9:40	CLA
Trichlorobiphenyls	ND	0.0020		ND	0.0022	1	8/28/20 9:40	CLA
Tetrachlorobiphenyls	0.0038	0.0020		0.0042	0.0022	1	8/28/20 9:40	CLA
Pentachlorobiphenyls	0.0031	0.0020		0.0034	0.0022	1	8/28/20 9:40	CLA
Hexachlorobiphenyls	ND	0.0020		ND	0.0022	1	8/28/20 9:40	CLA
Heptachlorobiphenyls	ND	0.0030		ND	0.0033	1	8/28/20 9:40	CLA
Octachlorobiphenyls	ND	0.0030		ND	0.0033	1	8/28/20 9:40	CLA
Nonachlorobiphenyls	ND	0.0050		ND	0.0054	1	8/28/20 9:40	CLA
Decachlorobiphenyl	ND	0.0050		ND	0.0054	1	8/28/20 9:40	CLA
Total Polychlorinated biphenyls	0.0070		В	0.0075		1	8/28/20 9:40	CLA
Surrogates	% Reco	very		% RE	C Limits			
Tetrachloro-m-xylene		96.9		50	-125		8/28/20 9:40	



#### ANALYTICAL RESULTS

Project Location: Fairfield, CT Date Received: 8/19/2020 Sample Description/Location: Sub Description/Location: Work Order: 20H1022

Field Sample #: FLHS-IAS-13 Sample ID: 20H1022-13

Sample Matrix: Indoor air Sampled: 8/18/2020 15:06 Flow Controller ID: Sample Type: Air Volume L: 907.0

#### TO-10A/EPA 680 Modified

	Tota	ıl μg		ug/	m3		Date/Time	
Analyte	Results	RL	Flag/Qual	Results	RL	Dilution	Analyzed	Analyst
Monochlorobiphenyls	ND	0.0010		ND	0.0011	1	8/28/20 10:17	CLA
Dichlorobiphenyls	0.0028	0.0010	В	0.003	0.0011	1	8/28/20 10:17	CLA
Trichlorobiphenyls	0.0031	0.0020		0.0034	0.0022	1	8/28/20 10:17	CLA
Tetrachlorobiphenyls	0.028	0.0020		0.030	0.0022	1	8/28/20 10:17	CLA
Pentachlorobiphenyls	0.035	0.0020		0.039	0.0022	1	8/28/20 10:17	CLA
Hexachlorobiphenyls	0.0022	0.0020		0.0025	0.0022	1	8/28/20 10:17	CLA
Heptachlorobiphenyls	ND	0.0030		ND	0.0033	1	8/28/20 10:17	CLA
Octachlorobiphenyls	ND	0.0030		ND	0.0033	1	8/28/20 10:17	CLA
Nonachlorobiphenyls	ND	0.0050		ND	0.0055	1	8/28/20 10:17	CLA
Decachlorobiphenyl	ND	0.0050		ND	0.0055	1	8/28/20 10:17	CLA
Total Polychlorinated biphenyls	0.071		В	0.078		1	8/28/20 10:17	CLA
Surrogates	% Recov	very		% RE0	C Limits			

Tetrachloro-m-xylene 91.9 50-125 8/28/20 10:17



#### ANALYTICAL RESULTS

Project Location: Fairfield, CT Date Received: 8/19/2020 Sample Description/Location: Sub Description/Location: Work Order: 20H1022

Field Sample #: FLHS-IAS-14 Sample ID: 20H1022-14

Sample Matrix: Indoor air Sampled: 8/18/2020 15:11 Flow Controller ID: Sample Type: Air Volume L: 909.4

#### TO-10A/EPA 680 Modified

	Tota	ıl µg		ug/	m3		Date/Time	
Analyte	Results	RL	Flag/Qual	Results	RL	Dilution	Analyzed	Analyst
Monochlorobiphenyls	ND	0.0010		ND	0.0011	1	8/28/20 10:55	CLA
Dichlorobiphenyls	ND	0.0010	B-05	ND	0.0011	1	8/28/20 10:55	CLA
Trichlorobiphenyls	ND	0.0020		ND	0.0022	1	8/28/20 10:55	CLA
Tetrachlorobiphenyls	0.010	0.0020		0.011	0.0022	1	8/28/20 10:55	CLA
Pentachlorobiphenyls	0.011	0.0020		0.013	0.0022	1	8/28/20 10:55	CLA
Hexachlorobiphenyls	ND	0.0020		ND	0.0022	1	8/28/20 10:55	CLA
Heptachlorobiphenyls	ND	0.0030		ND	0.0033	1	8/28/20 10:55	CLA
Octachlorobiphenyls	ND	0.0030		ND	0.0033	1	8/28/20 10:55	CLA
Nonachlorobiphenyls	ND	0.0050		ND	0.0055	1	8/28/20 10:55	CLA
Decachlorobiphenyl	ND	0.0050		ND	0.0055	1	8/28/20 10:55	CLA
Total Polychlorinated biphenyls	0.021		В	0.023		1	8/28/20 10:55	CLA
Surrogates	% Reco	very		% RE	C Limits			
Tetrachloro-m-xylene		110		50	-125		8/28/20 10:55	



#### ANALYTICAL RESULTS

Project Location: Fairfield, CT Date Received: 8/19/2020 Sample Description/Location: Sub Description/Location: Work Order: 20H1022

Field Sample #: FLHS-IAS-15 Sample ID: 20H1022-15

Sample Matrix: Indoor air Sampled: 8/18/2020 09:18 Flow Controller ID: Sample Type: Air Volume L: 913.5

#### TO-10A/EPA 680 Modified

	Tota	l μg		ug/	m3		Date/Time	
Analyte	Results	RL	Flag/Qual	Results	RL	Dilution	Analyzed	Analyst
Monochlorobiphenyls	ND	0.0010		ND	0.0011	1	8/28/20 11:32	CLA
Dichlorobiphenyls	ND	0.0010	B-05	ND	0.0011	1	8/28/20 11:32	CLA
Trichlorobiphenyls	ND	0.0020		ND	0.0022	1	8/28/20 11:32	CLA
Tetrachlorobiphenyls	0.0040	0.0020		0.0044	0.0022	1	8/28/20 11:32	CLA
Pentachlorobiphenyls	0.0053	0.0020		0.0058	0.0022	1	8/28/20 11:32	CLA
Hexachlorobiphenyls	ND	0.0020		ND	0.0022	1	8/28/20 11:32	CLA
Heptachlorobiphenyls	ND	0.0030		ND	0.0033	1	8/28/20 11:32	CLA
Octachlorobiphenyls	ND	0.0030		ND	0.0033	1	8/28/20 11:32	CLA
Nonachlorobiphenyls	ND	0.0050		ND	0.0055	1	8/28/20 11:32	CLA
Decachlorobiphenyl	ND	0.0050		ND	0.0055	1	8/28/20 11:32	CLA
Total Polychlorinated biphenyls	0.0094		В	0.010		1	8/28/20 11:32	CLA
Surrogates	% Recov	/ery		% RE0	C Limits			

Tetrachloro-m-xylene 90.3 50-125 8/28/20 11:32



#### ANALYTICAL RESULTS

Project Location: Fairfield, CT Date Received: 8/19/2020 Sample Description/Location: Sub Description/Location: Work Order: 20H1022

Field Sample #: FLHS-IAS-16 Sample ID: 20H1022-16

Sample Matrix: Indoor air Sampled: 8/18/2020 15:28 Flow Controller ID: Sample Type: Air Volume L: 907.2

#### TO-10A/EPA 680 Modified

	Tota	ıl μg		ug/	m3		Date/Time	
Analyte	Results	RL	Flag/Qual	Results	RL	Dilutio	n Analyzed	Analyst
Monochlorobiphenyls	ND	0.0010		ND	0.0011	1	8/28/20 12:10	CLA
Dichlorobiphenyls	ND	0.0010	B-05	ND	0.0011	1	8/28/20 12:10	CLA
Trichlorobiphenyls	ND	0.0020		ND	0.0022	1	8/28/20 12:10	CLA
Tetrachlorobiphenyls	0.0036	0.0020		0.0039	0.0022	1	8/28/20 12:10	CLA
Pentachlorobiphenyls	0.0037	0.0020		0.004	0.0022	1	8/28/20 12:10	CLA
Hexachlorobiphenyls	ND	0.0020		ND	0.0022	1	8/28/20 12:10	CLA
Heptachlorobiphenyls	ND	0.0030		ND	0.0033	1	8/28/20 12:10	CLA
Octachlorobiphenyls	ND	0.0030		ND	0.0033	1	8/28/20 12:10	CLA
Nonachlorobiphenyls	ND	0.0050		ND	0.0055	1	8/28/20 12:10	CLA
Decachlorobiphenyl	ND	0.0050		ND	0.0055	1	8/28/20 12:10	CLA
Total Polychlorinated biphenyls	0.0073		В	0.008		1	8/28/20 12:10	CLA
Surrogates	% Reco	very		% RE	C Limits			

Tetrachloro-m-xylene 96.5 50-125 8/28/20 12:10



#### ANALYTICAL RESULTS

Project Location: Fairfield, CT Date Received: 8/19/2020 Sample Description/Location: Sub Description/Location: Work Order: 20H1022

Field Sample #: FLHS-IAS-17 Sample ID: 20H1022-17

Sample Matrix: Indoor air Sampled: 8/18/2020 15:34 Flow Controller ID: Sample Type: Air Volume L: 918.0

#### TO-10A/EPA 680 Modified

	Tota	ıl µg		ug/	m3		Date/Time	
Analyte	Results	RL	Flag/Qual	Results	RL	Dilution	Analyzed	Analyst
Monochlorobiphenyls	ND	0.0010		ND	0.0011	1	8/28/20 12:47	CLA
Dichlorobiphenyls	ND	0.0010	B-05	ND	0.0011	1	8/28/20 12:47	CLA
Trichlorobiphenyls	ND	0.0020		ND	0.0022	1	8/28/20 12:47	CLA
Tetrachlorobiphenyls	0.0034	0.0020		0.0037	0.0022	1	8/28/20 12:47	CLA
Pentachlorobiphenyls	0.0043	0.0020		0.0047	0.0022	1	8/28/20 12:47	CLA
Hexachlorobiphenyls	ND	0.0020		ND	0.0022	1	8/28/20 12:47	CLA
Heptachlorobiphenyls	ND	0.0030		ND	0.0033	1	8/28/20 12:47	CLA
Octachlorobiphenyls	ND	0.0030		ND	0.0033	1	8/28/20 12:47	CLA
Nonachlorobiphenyls	ND	0.0050		ND	0.0054	1	8/28/20 12:47	CLA
Decachlorobiphenyl	ND	0.0050		ND	0.0054	1	8/28/20 12:47	CLA
Total Polychlorinated biphenyls	0.0077		В	0.0084		1	8/28/20 12:47	CLA
Surrogates	% Reco	very		% RE	C Limits			

Tetrachloro-m-xylene 102 50-125 8/28/20 12:47



#### ANALYTICAL RESULTS

Project Location: Fairfield, CT Date Received: 8/19/2020 Sample Description/Location: Sub Description/Location: Work Order: 20H1022

Field Sample #: FLHS-IAS-18 Sample ID: 20H1022-18

Sample Matrix: Indoor air Sampled: 8/18/2020 13:42 Flow Controller ID: Sample Type: Air Volume L: 720.3

#### TO-10A/EPA 680 Modified

	Tota	ıl μg		ug/	m3		Date/Time	
Analyte	Results	RL	Flag/Qual	Results	RL	Dilution	Analyzed	Analyst
Monochlorobiphenyls	ND	0.0010		ND	0.0014	1	8/28/20 13:25	CLA
Dichlorobiphenyls	ND	0.0010	B-05	ND	0.0014	1	8/28/20 13:25	CLA
Trichlorobiphenyls	ND	0.0020		ND	0.0028	1	8/28/20 13:25	CLA
Tetrachlorobiphenyls	0.0077	0.0020		0.011	0.0028	1	8/28/20 13:25	CLA
Pentachlorobiphenyls	0.0093	0.0020		0.013	0.0028	1	8/28/20 13:25	CLA
Hexachlorobiphenyls	ND	0.0020		ND	0.0028	1	8/28/20 13:25	CLA
Heptachlorobiphenyls	ND	0.0030		ND	0.0042	1	8/28/20 13:25	CLA
Octachlorobiphenyls	ND	0.0030		ND	0.0042	1	8/28/20 13:25	CLA
Nonachlorobiphenyls	ND	0.0050		ND	0.0069	1	8/28/20 13:25	CLA
Decachlorobiphenyl	ND	0.0050		ND	0.0069	1	8/28/20 13:25	CLA
Total Polychlorinated biphenyls	0.017		В	0.024		1	8/28/20 13:25	CLA
Surrogates	% Reco	very		% RE	C Limits			
Tetrachloro-m-xylene		105		50	-125		8/28/20 13:25	



## ANALYTICAL RESULTS

Project Location: Fairfield, CT Date Received: 8/19/2020 Sample Description/Location: Sub Description/Location: Work Order: 20H1022

Field Sample #: FLHS-IAS-19 Sample ID: 20H1022-19

Sample Matrix: Indoor air Sampled: 8/18/2020 11:20 Flow Controller ID: Sample Type: Air Volume L: 264.5

### TO-10A/EPA 680 Modified

	Tota	ıl μg		ug/	m3		Date/Time				
Analyte	Results	RL	Flag/Qual	Results	RL	Dilution	Analyzed	Analyst			
Monochlorobiphenyls	ND	0.0010		ND	0.0038	1	8/28/20 14:02	CLA			
Dichlorobiphenyls	ND	0.0010	B-05	ND	0.0038	1	8/28/20 14:02	CLA			
Trichlorobiphenyls	ND	0.0020		ND	0.0076	1	8/28/20 14:02	CLA			
Tetrachlorobiphenyls	ND	0.0020		ND	0.0076	1	8/28/20 14:02	CLA			
Pentachlorobiphenyls	0.0025	0.0020		0.0094	0.0076	1	8/28/20 14:02	CLA			
Hexachlorobiphenyls	ND	0.0020		ND	0.0076	1	8/28/20 14:02	CLA			
Heptachlorobiphenyls	ND	0.0030		ND	0.011	1	8/28/20 14:02	CLA			
Octachlorobiphenyls	ND	0.0030		ND	0.011	1	8/28/20 14:02	CLA			
Nonachlorobiphenyls	ND	0.0050		ND	0.019	1	8/28/20 14:02	CLA			
Decachlorobiphenyl	ND	0.0050		ND	0.019	1	8/28/20 14:02	CLA			
Total Polychlorinated biphenyls	0.0025		В	0.0094		1	8/28/20 14:02	CLA			
Surrogates	% Reco	very	% REC		C Limits						

Tetrachloro-m-xylene 101 50-125 8/28/20 14:02



## ANALYTICAL RESULTS

Project Location: Fairfield, CT Date Received: 8/19/2020 Sample Description/Location: Sub Description/Location: Work Order: 20H1022

Field Sample #: FLHS-IAS-20 Sample ID: 20H1022-20

Sample Matrix: Indoor air Sampled: 8/18/2020 16:01 Flow Controller ID: Sample Type: Air Volume L: 922.9

### TO-10A/EPA 680 Modified

	Total µg ug/m3					Date/Time				
Analyte	Results	RL	Flag/Qual	Results	RL	Dilution	Analyzed	Analyst		
Monochlorobiphenyls	ND	0.0010		ND	0.0011	1	8/28/20 14:40	CLA		
Dichlorobiphenyls	ND	0.0010	B-05	ND	0.0011	1	8/28/20 14:40	CLA		
Trichlorobiphenyls	ND	0.0020		ND	0.0022	1	8/28/20 14:40	CLA		
Tetrachlorobiphenyls	ND	0.0020		ND	0.0022	1	8/28/20 14:40	CLA		
Pentachlorobiphenyls	ND	0.0020		ND	0.0022	1	8/28/20 14:40	CLA		
Hexachlorobiphenyls	ND	0.0020		ND	0.0022	1	8/28/20 14:40	CLA		
Heptachlorobiphenyls	ND	0.0030		ND	0.0033	1	8/28/20 14:40	CLA		
Octachlorobiphenyls	ND	0.0030		ND	0.0033	1	8/28/20 14:40	CLA		
Nonachlorobiphenyls	ND	0.0050		ND	0.0054	1	8/28/20 14:40	CLA		
Decachlorobiphenyl	ND	0.0050		ND	0.0054	1	8/28/20 14:40	CLA		
Total Polychlorinated biphenyls	0.0			0		1	8/28/20 14:40	CLA		
Surrogates	% Reco	very		% RE	C Limits					
Tatrashlara m vylana		02.6		50	125		9/29/20 14:40			

Tetrachloro-m-xylene 92.6 50-125 8/28/20 14:40



# **Sample Extraction Data**

Prep Method: SW-846 3540C Analytical Method: TO-10A/EPA 680 Modified

Lab Number [Field ID]	Batch	Initial [Cartridge	Final [mL]	Date	
20H1022-01 [FLHS-IAS-01]	B265081	1.00	1.00	08/25/20	
20H1022-02 [FLHS-IAS-02]	B265081	1.00	1.00	08/25/20	
20H1022-03 [FLHS-IAS-03]	B265081	1.00	1.00	08/25/20	
20H1022-04 [FLHS-IAS-04]	B265081	1.00	1.00	08/25/20	
20H1022-05 [FLHS-IAS-05]	B265081	1.00	1.00	08/25/20	
20H1022-06 [FLHS-IAS-06]	B265081	1.00	1.00	08/25/20	
20H1022-07 [FLHS-IAS-07]	B265081	1.00	1.00	08/25/20	
20H1022-08 [FLHS-IAS-08]	B265081	1.00	1.00	08/25/20	
20H1022-09 [FLHS-IAS-09]	B265081	1.00	1.00	08/25/20	
20H1022-10 [FLHS-IAS-10]	B265081	1.00	1.00	08/25/20	
20H1022-11 [FLHS-IAS-11]	B265081	1.00	1.00	08/25/20	
20H1022-12 [FLHS-IAS-12]	B265081	1.00	1.00	08/25/20	
20H1022-13 [FLHS-IAS-13]	B265081	1.00	1.00	08/25/20	
20H1022-14 [FLHS-IAS-14]	B265081	1.00	1.00	08/25/20	
20H1022-15 [FLHS-IAS-15]	B265081	1.00	1.00	08/25/20	
20H1022-16 [FLHS-IAS-16]	B265081	1.00	1.00	08/25/20	
20H1022-17 [FLHS-IAS-17]	B265081	1.00	1.00	08/25/20	
20H1022-18 [FLHS-IAS-18]	B265081	1.00	1.00	08/25/20	
20H1022-19 [FLHS-IAS-19]	B265081	1.00	1.00	08/25/20	
20H1022-20 [FLHS-IAS-20]	B265081	1.00	1.00	08/25/20	



# QUALITY CONTROL

## PCB Homologues by GC/MS with Soxhlet Extraction - Quality Control

Analyte	Tota Results	ıl μg RL	ug/m3 Results RL	Spike Level Total µg	Source Result	%REC	%REC Limits	RPD	RPD Limit	Flag/Qual
•	Results	KL	Results RE	тош ид		,,,,,,,,,,,,,,,,,,,,,,,,,,,,,,,,,,,,,,,				
Batch B265081 - SW-846 3540C										
Blank (B265081-BLK1)				Prepared: 08	/25/20 Analyz	zed: 08/27/2	20			
Monochlorobiphenyls	ND	0.0010								
Dichlorobiphenyls	0.0021	0.0010								
Trichlorobiphenyls	ND	0.0020								
Tetrachlorobiphenyls	ND	0.0020								
Pentachlorobiphenyls	ND	0.0020								
Hexachlorobiphenyls	ND	0.0020								
Heptachlorobiphenyls	ND	0.0030								
Octachlorobiphenyls	ND	0.0030								
Nonachlorobiphenyls	ND	0.0050								
Decachlorobiphenyl	ND	0.0050								
Total Polychlorinated biphenyls	0.0021									
Surrogate: Tetrachloro-m-xylene	0.169			0.200		84.4	50-125			
LCS (B265081-BS1)				Prepared: 08/	/25/20 Analyz	zed: 08/27/2	20			
Monochlorobiphenyls	0.14	0.0010		0.200		68.1	40-140			
Dichlorobiphenyls	0.15	0.0010		0.200		74.6	40-140			]
Trichlorobiphenyls	0.13	0.0020		0.200		64.7	40-140			
Tetrachlorobiphenyls	0.26	0.0020		0.400		65.1	40-140			
Pentachlorobiphenyls	0.25	0.0020		0.400		61.8	40-140			
Hexachlorobiphenyls	0.30	0.0020		0.400		75.0	40-140			
Heptachlorobiphenyls	0.46	0.0030		0.600		76.2	40-140			
Octachlorobiphenyls	0.46	0.0030		0.600		77.2	40-140			
Nonachlorobiphenyls	0.88	0.0050		1.00		88.2	40-140			
Decachlorobiphenyl	0.84	0.0050		1.00		84.4	40-140			
Surrogate: Tetrachloro-m-xylene	0.178			0.200		89.1	50-125			
LCS Dup (B265081-BSD1)				Prepared: 08/	/25/20 Analyz	zed: 08/27/2	20			
Monochlorobiphenyls	0.15	0.0010		0.200		72.8	40-140	6.64	50	
Dichlorobiphenyls	0.18	0.0010		0.200		88.0	40-140	16.5	50	]
Trichlorobiphenyls	0.16	0.0020		0.200		79.8	40-140	20.9	50	
Tetrachlorobiphenyls	0.31	0.0020		0.400		77.9	40-140	17.9	50	
Pentachlorobiphenyls	0.31	0.0020		0.400		77.9	40-140	23.1	50	
Hexachlorobiphenyls	0.33	0.0020		0.400		82.3	40-140	9.21	50	
Heptachlorobiphenyls	0.50	0.0030		0.600		83.5	40-140	9.23	50	
Octachlorobiphenyls	0.51	0.0030		0.600		84.3	40-140	8.81	50	
Nonachlorobiphenyls	0.96	0.0050		1.00		95.7	40-140	8.12	50	
Decachlorobiphenyl	0.92	0.0050		1.00		92.4	40-140	9.08	50	
r J										



B-05

# 39 Spruce Street \* East Longmeadow, MA 01028 \* FAX 413/525-6405 \* TEL. 413/525-2332

## FLAG/QUALIFIER SUMMARY

*	QC result is outside of established limits.
†	Wide recovery limits established for difficult compound.
‡	Wide RPD limits established for difficult compound.
#	Data exceeded client recommended or regulatory level
ND	Not Detected
RL	Reporting Limit is at the level of quantitation (LOQ)
DL	Detection Limit is the lower limit of detection determined by the MDL study
MCL	Maximum Contaminant Level
	Percent recoveries and relative percent differences (RPDs) are determined by the software using values in the calculation which have not been rounded.
	No results have been blank subtracted unless specified in the case narrative section.
В	Analyte is found in the associated laboratory blank as well as in the sample.

 $Data \ is \ not \ affected \ by \ elevated \ level \ in \ laboratory \ blank \ since \ sample(s) \ result \ is \ "Not \ Detected".$ 



# INTERNAL STANDARD AREA AND RT SUMMARY

## TO-10A/EPA 680 Modified

Lab Fiel D: P2024-094 D
Remainfremed-III
Annithment   Composition   C
Lab File ID: F2024005.D
hrysen-d12
Lab File ID: F2024006.D   Analyzed: 0827/20 11:23
Demanthrene-d10   S67325   20.377   S19041   20.377   106   S0 - 200   0.0000   +/-0.50
hrysene-d12 703682 28.095 583021 28.095 121 50-200 0.0000 +/-0.50    Lab File ID: F2024007.D Analyzed: 08/27/20 12:00    Lab File ID: F2024007.D Analyzed: 08/27/20 12:00    Lab File ID: F2024007.D Analyzed: 08/27/20 12:00    Analyzed: 08/27/20 12:00    Lab File ID: F2024008.D Analyzed: 08/27/20 12:38    Lab File ID: F2024008.D Analyzed: 08/27/20 12:38    Lab File ID: F2024008.D Analyzed: 08/27/20 12:38    Lab File ID: F2024009.D Analyzed: 08/27/20 12:38    Lab File ID: F2024009.D Analyzed: 08/27/20 13:15    Lab File ID: F2024010.D Analyzed: 08/27/20 13:53    Lab File ID: F2024010.D Analyzed: 08/27/20 13:53    Lab File ID: F2024010.D Analyzed: 08/27/20 13:53    Lab File ID: F2024011.D Analyzed: 08/27/20 14:30    Lab File ID: F2024011.D Analyzed: 08/27/20 14:30    Lab File ID: F2024012.D Analyzed: 08/27/20 15:07    Lab File ID: F2024012.D Analyzed: 08/27/20 15:07    Lab File ID: F2024012.D Analyzed: 08/27/20 15:07    Lab File ID: F2024013.D Analyzed: 08/27/20 15:07    Lab File ID: F2024013.D Analyzed: 08/27/20 15:04    Lab File ID: F2024013.D A
Lab File ID: F2024007.D  Analyzed: 08/27/20 12:00  henanthrene-d10  856786  20.377  819041  20.377  105  50-200  0.0000  +/-0.50  hrysene-d12  666774  28.095  583021  28.095  114  50-200  0.0000  +/-0.50  Analyzed: 08/27/20 12:38  henanthrene-d10  861351  20.383  819041  20.377  105  50-200  0.0060  +/-0.50  Analyzed: 08/27/20 12:38  henanthrene-d10  861351  20.383  819041  20.377  105  50-200  0.0060  +/-0.50  hrysene-d12  665422  28.095  583021  28.095  114  50-200  0.0060  +/-0.50  Analyzed: 08/27/20 13:15  henanthrene-d10  873468  20.383  819041  20.377  107  50-200  0.0060  +/-0.50  hrysene-d12  714545  28.095  583021  28.095  123  50-200  0.0060  +/-0.50  hrysene-d12  Analyzed: 08/27/20 13:15  henanthrene-d10  886791  20.383  819041  20.377  107  50-200  0.0060  +/-0.50  Analyzed: 08/27/20 13:53  henanthrene-d10  886791  20.383  819041  20.377  108  50-200  0.0060  +/-0.50  hrysene-d12  725083  28.095  583021  28.095  124  50-200  0.0060  +/-0.50  hrysene-d12  Analyzed: 08/27/20 14:30  henanthrene-d10  888065  20.377  819041  20.377  108  50-200  0.0060  +/-0.50  Analyzed: 08/27/20 14:30  henanthrene-d10  888065  20.377  819041  20.377  108  50-200  0.0060  +/-0.50  Analyzed: 08/27/20 14:30  henanthrene-d10  888065  20.377  819041  20.377  108  50-200  0.0060  +/-0.50  Analyzed: 08/27/20 14:30  henanthrene-d10  888065  20.377  819041  20.377  108  50-200  0.0060  +/-0.50  Analyzed: 08/27/20 14:30  henanthrene-d10  927398  20.383  819041  20.377  113  50-200  0.0060  +/-0.50  Analyzed: 08/27/20 15:07  henanthrene-d10  927398  20.383  819041  20.377  113  50-200  0.0060  +/-0.50  Analyzed: 08/27/20 15:07  henanthrene-d10  927398  20.383  819041  20.377  110  50-200  0.0060  4/-0.50  Analyzed: 08/27/20 15:04  henanthrene-d10  90257  20.383  819041  20.377  110  50-200  0.0060  4/-0.50  Analyzed: 08/27/20 15:04
henanthrene-d10
hrysene-d12 666774 28.095 583021 28.095 114 50 - 200 0.0000 +/-0.50    LIBS-IAS-40 (20H1022-02)
Lis-IAS-02 (20H1022-02)  Lab File ID: F2024008.D  Analyzed: 08/27/20 12:38  henanthrene-d10
henanthrene-d10 861351 20.383 819041 20.377 105 50 - 200 0.0060 +/-0.50 hrysene-d12 665422 28.095 583021 28.095 114 50 - 200 0.0000 +/-0.50 hrysene-d10 873468 20.383 819041 20.377 107 50 - 200 0.0060 +/-0.50 hrysene-d12 714545 28.095 583021 28.095 123 50 - 200 0.0000 +/-0.50 hrysene-d12 714545 28.095 583021 28.095 123 50 - 200 0.0000 +/-0.50 hrysene-d12 725083 28.095 583021 28.095 124 50 - 200 0.0000 +/-0.50 hrysene-d12 725083 28.095 583021 28.095 124 50 - 200 0.0000 +/-0.50 hrysene-d12 725083 28.095 583021 28.095 124 50 - 200 0.0000 +/-0.50 hrysene-d12 725083 28.095 583021 28.095 124 50 - 200 0.0000 +/-0.50 hrysene-d10 888665 20.377 819041 20.377 108 50 - 200 0.0000 +/-0.50 hrysene-d10 888065 20.377 819041 20.377 108 50 - 200 0.0000 +/-0.50 hrysene-d12 691624 28.095 583021 28.095 119 50 - 200 0.0000 +/-0.50 hrysene-d12 691624 28.095 583021 28.095 119 50 - 200 0.0000 +/-0.50 hrysene-d12 691624 28.095 583021 28.095 119 50 - 200 0.0000 +/-0.50 hrysene-d12 691624 28.095 583021 28.095 119 50 - 200 0.0000 +/-0.50 hrysene-d12 691624 28.095 583021 28.095 119 50 - 200 0.0000 +/-0.50 hrysene-d12 724034 28.095 583021 28.095 124 50 - 200 0.0000 +/-0.50 hrysene-d12 724034 28.095 583021 28.095 124 50 - 200 0.0000 +/-0.50 hrysene-d12 724034 28.095 583021 28.095 124 50 - 200 0.0000 +/-0.50 hrysene-d12 724034 28.095 583021 28.095 124 50 - 200 0.0000 +/-0.50 hrysene-d12 724034 28.095 583021 28.095 124 50 - 200 0.0000 +/-0.50 hrysene-d12 724034 28.095 583021 28.095 124 50 - 200 0.0000 +/-0.50 hrysene-d12 724034 28.095 583021 28.095 124 50 - 200 0.0000 +/-0.50 hrysene-d12 724034 28.095 583021 28.095 124 50 - 200 0.0000 +/-0.50 hrysene-d12 724034 28.095 583021 28.095 124 50 - 200 0.0000 +/-0.50 hrysene-d12 724034 28.095 583021 28.095 124 50 - 200 0.0000 +/-0.50 hrysene-d12 724034 28.095 583021 28.095 124 50 - 200 0.0000 +/-0.50 hrysene-d12 724034 28.095 583021 28.095 124 50 - 200 0.0000 +/-0.50 hrysene-d12 724034 28.095 583021 28.095 124 50 - 200 0.0000 +/-0.50 hrysene-d12 724034 28.095 583021 28.095 124 50 - 200 0.0000 +/-0.50 hr
hrysene-d12 665422 28.095 583021 28.095 114 50 - 200 0.0000 +/-0.50 LHS-IAS-03 (20H1022-03)  Lab File ID: F2024009.D  Analyzed: 08/27/20 13:15  henanthrene-d10 873468 20.383 819041 20.377 107 50 - 200 0.0060 +/-0.50 hrysene-d12 714545 28.095 583021 28.095 123 50 - 200 0.0000 +/-0.50 LHS-IAS-04 (20H1022-04)  Lab File ID: F2024010.D  Analyzed: 08/27/20 13:53  henanthrene-d10 886791 20.383 819041 20.377 108 50 - 200 0.0060 +/-0.50 hrysene-d12 725083 28.095 583021 28.095 124 50 - 200 0.0000 +/-0.50 hrysene-d12 725083 28.095 583021 28.095 124 50 - 200 0.0000 +/-0.50 LHS-IAS-05 (20H1022-05)  Lab File ID: F2024011.D  Analyzed: 08/27/20 14:30  henanthrene-d10 888065 20.377 819041 20.377 108 50 - 200 0.0000 +/-0.50 hrysene-d12 691624 28.095 583021 28.095 119 50 - 200 0.0000 +/-0.50 hrysene-d12 691624 28.095 583021 28.095 119 50 - 200 0.0000 +/-0.50 hrysene-d12 691624 28.095 583021 28.095 119 50 - 200 0.0000 +/-0.50 hrysene-d12 724034 28.095 583021 28.095 124 50 - 200 0.0000 +/-0.50 hrysene-d10 927398 20.383 819041 20.377 113 50 - 200 0.0000 +/-0.50 hrysene-d12 724034 28.095 583021 28.095 124 50 - 200 0.0000 +/-0.50 hrysene-d12 724034 28.095 583021 28.095 124 50 - 200 0.0000 +/-0.50 hrysene-d12 724034 28.095 583021 28.095 124 50 - 200 0.0000 +/-0.50 hrysene-d12 724034 28.095 583021 28.095 124 50 - 200 0.0000 +/-0.50 hrysene-d12 724034 28.095 583021 28.095 124 50 - 200 0.0000 +/-0.50 hrysene-d12 724034 28.095 583021 28.095 124 50 - 200 0.0000 +/-0.50 hrysene-d12 724034 28.095 583021 28.095 124 50 - 200 0.0000 +/-0.50 hrysene-d12 724034 28.095 583021 28.095 124 50 - 200 0.0000 +/-0.50 hrysene-d12 724034 28.095 583021 28.095 124 50 - 200 0.0000 +/-0.50 hrysene-d12 724034 28.095 583021 28.095 124 50 - 200 0.0000 +/-0.50 hrysene-d12 724034 28.095 783021 28.095 124 50 - 200 0.0000 +/-0.50 hrysene-d12 724034 28.095 783021 28.095 124 50 - 200 0.0000 +/-0.50 hrysene-d12 724034 28.095 783021 28.095 124 50 - 200 0.0000 +/-0.50 hrysene-d12 724034 28.095 783021 28.095 124 50 - 200 0.0000 +/-0.50 hrysene-d12 724034 28.095 783021 28.09
LHS-IAS-03 (20H1022-03 ) Lab File ID: F2024009.D Analyzed: 08/27/20 13:15  henanthrene-d10 873468 20.383 819041 20.377 107 50 - 200 0.0060 +/-0.50 hrysene-d12 714545 28.095 583021 28.095 123 50 - 200 0.0000 +/-0.50 LHS-IAS-04 (20H1022-04 ) Lab File ID: F2024010.D Analyzed: 08/27/20 13:53  henanthrene-d10 886791 20.383 819041 20.377 108 50 - 200 0.0060 +/-0.50 hrysene-d12 725083 28.095 583021 28.095 124 50 - 200 0.0000 +/-0.50 hrysene-d12 725083 28.095 583021 28.095 124 50 - 200 0.0000 +/-0.50 hrysene-d10 888065 20.377 819041 20.377 108 50 - 200 0.0000 +/-0.50 hrysene-d12 691624 28.095 583021 28.095 119 50 - 200 0.0000 +/-0.50 hrysene-d12 691624 28.095 583021 28.095 119 50 - 200 0.0000 +/-0.50 hrysene-d12 691624 28.095 583021 28.095 119 50 - 200 0.0000 +/-0.50 hrysene-d12 691624 28.095 583021 28.095 119 50 - 200 0.0000 +/-0.50 hrysene-d10 927398 20.383 819041 20.377 113 50 - 200 0.0000 +/-0.50 hrysene-d12 724034 28.095 583021 28.095 124 50 - 200 0.0000 +/-0.50 hrysene-d12 724034 28.095 583021 28.095 124 50 - 200 0.0000 +/-0.50 hrysene-d12 724034 28.095 583021 28.095 124 50 - 200 0.0000 +/-0.50 hrysene-d12 724034 28.095 583021 28.095 124 50 - 200 0.0000 +/-0.50 hrysene-d12 724034 28.095 583021 28.095 124 50 - 200 0.0000 +/-0.50 hrysene-d12 724034 28.095 583021 28.095 124 50 - 200 0.0000 +/-0.50 hrysene-d12 724034 28.095 583021 28.095 124 50 - 200 0.0000 +/-0.50 hrysene-d12 724034 28.095 583021 28.095 124 50 - 200 0.0000 +/-0.50 hrysene-d12 724034 28.095 583021 28.095 124 50 - 200 0.0000 +/-0.50 hrysene-d12 724034 28.095 583021 28.095 124 50 - 200 0.0000 +/-0.50 hrysene-d10 900257 20.383 819041 20.377 110 50 - 200 0.0000 +/-0.50 hrysene-d10 900257 20.383 819041 20.377 110 50 - 200 0.0000 +/-0.50 hrysene-d10 900257 20.383 819041 20.377 110 50 - 200 0.0000 +/-0.50 hrysene-d10 900257 20.383 819041 20.377 110 50 - 200 0.0000 +/-0.50 hrysene-d10 900257 20.383 819041 20.377 110 50 - 200 0.0000 +/-0.50 hrysene-d10 900257 20.383 819041 20.377 110 50 - 200 0.0000 +/-0.50 hrysene-d10 900257 20.383 819041 20.377 110 50 - 200
henanthrene-d10 873468 20.383 819041 20.377 107 50 - 200 0.0060 +/-0.50 hrysene-d12 714545 28.095 583021 28.095 123 50 - 200 0.0000 +/-0.50 LHS-IAS-04 (20H1022-04) Lab File ID: F2024010.D Analyzed: 08/27/20 13:53 henanthrene-d10 886791 20.383 819041 20.377 108 50 - 200 0.0060 +/-0.50 hrysene-d12 725083 28.095 583021 28.095 124 50 - 200 0.0060 +/-0.50 LHS-IAS-05 (20H1022-05) Lab File ID: F2024011.D Analyzed: 08/27/20 14:30 hrysene-d10 888065 20.377 819041 20.377 108 50 - 200 0.0000 +/-0.50 hrysene-d12 691624 28.095 583021 28.095 119 50 - 200 0.0000 +/-0.50 hrysene-d12 691624 28.095 583021 28.095 119 50 - 200 0.0000 +/-0.50 LHS-IAS-06 (20H1022-06) Lab File ID: F2024012.D Analyzed: 08/27/20 15:07 hrysene-d10 927398 20.383 819041 20.377 113 50 - 200 0.0000 +/-0.50 hrysene-d12 724034 28.095 583021 28.095 124 50 - 200 0.0000 +/-0.50 hrysene-d12 724034 28.095 583021 28.095 124 50 - 200 0.0000 +/-0.50 LHS-IAS-07 (20H1022-07) Lab File ID: F2024013.D Analyzed: 08/27/20 15:44 hrysene-d10 900257 20.383 819041 20.377 110 50 - 200 0.0000 +/-0.50 LHS-IAS-07 (20H1022-07) Lab File ID: F2024013.D Analyzed: 08/27/20 15:44 hrysene-d10 900257 20.383 819041 20.377 110 50 - 200 0.0000 +/-0.50 LHS-IAS-07 (20H1022-07)
hrysene-d12 714545 28.095 583021 28.095 123 50 - 200 0.0000 +/-0.50 LHS-IAS-04 (20H1022-04) Lab File ID: F2024010.D Analyzed: 08/27/20 13:53 henanthrene-d10 886791 20.383 819041 20.377 108 50 - 200 0.0060 +/-0.50 hrysene-d12 725083 28.095 583021 28.095 124 50 - 200 0.0000 +/-0.50 Lab File ID: F2024011.D Analyzed: 08/27/20 14:30 henanthrene-d10 888065 20.377 819041 20.377 108 50 - 200 0.0000 +/-0.50 hrysene-d12 691624 28.095 583021 28.095 119 50 - 200 0.0000 +/-0.50 hrysene-d12 691624 28.095 583021 28.095 119 50 - 200 0.0000 +/-0.50 Lab File ID: F2024012.D Analyzed: 08/27/20 15:07 henanthrene-d10 927398 20.383 819041 20.377 113 50 - 200 0.0000 +/-0.50 hrysene-d12 724034 28.095 583021 28.095 124 50 - 200 0.0000 +/-0.50 hrysene-d12 724034 28.095 583021 28.095 124 50 - 200 0.0000 +/-0.50 Lab File ID: F2024013.D Analyzed: 08/27/20 15:44 henanthrene-d10 900257 20.383 819041 20.377 110 50 - 200 0.0000 +/-0.50 Lab File ID: F2024013.D Analyzed: 08/27/20 15:44 henanthrene-d10 900257 20.383 819041 20.377 110 50 - 200 0.0000 +/-0.50 Lab File ID: F2024013.D
LHS-IAS-04 (20H1022-04)  Lab File ID: F2024010.D  Analyzed: 08/27/20 13:53  henanthrene-d10  886791  20.383  819041  20.377  108  50 - 200  0.0060  +/-0.50  hrysene-d12  725083  28.095  583021  28.095  124  50 - 200  0.0000  +/-0.50  Lab File ID: F2024011.D  Analyzed: 08/27/20 14:30  Analyzed: 08/27/20 15:07  Analyzed: 08/27/20 15:44
henanthrene-d10
hrysene-d12 725083 28.095 583021 28.095 124 50 - 200 0.0000 +/-0.50  Lab File ID: F2024011.D Analyzed: 08/27/20 14:30  henanthrene-d10 888065 20.377 819041 20.377 108 50 - 200 0.0000 +/-0.50  hrysene-d12 691624 28.095 583021 28.095 119 50 - 200 0.0000 +/-0.50  LHS-IAS-06 (20H1022-06) Lab File ID: F2024012.D Analyzed: 08/27/20 15:07  henanthrene-d10 927398 20.383 819041 20.377 113 50 - 200 0.0000 +/-0.50  hrysene-d12 724034 28.095 583021 28.095 124 50 - 200 0.0000 +/-0.50  LHS-IAS-07 (20H1022-07) Lab File ID: F2024013.D Analyzed: 08/27/20 15:44  henanthrene-d10 900257 20.383 819041 20.377 110 50 - 200 0.0000 +/-0.50
Lab File ID: F2024011.D  Analyzed: 08/27/20 14:30  henanthrene-d10  888065  20.377  819041  20.377  108  50 - 200  0.0000  +/-0.50  hrysene-d12  691624  28.095  583021  28.095  119  50 - 200  0.0000  +/-0.50  Lab File ID: F2024012.D  Analyzed: 08/27/20 15:07  henanthrene-d10  927398  20.383  819041  20.377  113  50 - 200  0.0060  +/-0.50  hrysene-d12  724034  28.095  583021  28.095  124  50 - 200  0.0000  +/-0.50  Lab File ID: F2024013.D  Analyzed: 08/27/20 15:44  henanthrene-d10  900257  20.383  819041  20.377  110  50 - 200  0.0060  +/-0.50  Analyzed: 08/27/20 15:44
henanthrene-d10 888065 20.377 819041 20.377 108 50 - 200 0.0000 +/-0.50 hrysene-d12 691624 28.095 583021 28.095 119 50 - 200 0.0000 +/-0.50 LHS-IAS-06 (20H1022-06) Lab File ID: F2024012.D Analyzed: 08/27/20 15:07 henanthrene-d10 927398 20.383 819041 20.377 113 50 - 200 0.0060 +/-0.50 hrysene-d12 724034 28.095 583021 28.095 124 50 - 200 0.0000 +/-0.50 LHS-IAS-07 (20H1022-07) Lab File ID: F2024013.D Analyzed: 08/27/20 15:44 henanthrene-d10 900257 20.383 819041 20.377 110 50 - 200 0.0060 +/-0.50
hrysene-d12 691624 28.095 583021 28.095 119 50 - 200 0.0000 +/-0.50  LHS-IAS-06 (20H1022-06) Lab File ID: F2024012.D Analyzed: 08/27/20 15:07  henanthrene-d10 927398 20.383 819041 20.377 113 50 - 200 0.0060 +/-0.50  hrysene-d12 724034 28.095 583021 28.095 124 50 - 200 0.0000 +/-0.50  LHS-IAS-07 (20H1022-07) Lab File ID: F2024013.D Analyzed: 08/27/20 15:44  henanthrene-d10 900257 20.383 819041 20.377 110 50 - 200 0.0060 +/-0.50
LHS-IAS-06 (20H1022-06)         Lab File ID: F2024012.D         Analyzed: 08/27/20 15:07           henanthrene-d10         927398         20.383         819041         20.377         113         50 - 200         0.0060         +/-0.50           hrysene-d12         724034         28.095         583021         28.095         124         50 - 200         0.0000         +/-0.50           LHS-IAS-07 (20H1022-07)         Lab File ID: F2024013.D         Analyzed: 08/27/20 15:44           henanthrene-d10         900257         20.383         819041         20.377         110         50 - 200         0.0060         +/-0.50
henanthrene-d10 927398 20.383 819041 20.377 113 50 - 200 0.0060 +/-0.50 hrysene-d12 724034 28.095 583021 28.095 124 50 - 200 0.0000 +/-0.50 hrysene-d12 Lab File ID: F2024013.D Analyzed: 08/27/20 15:44 henanthrene-d10 900257 20.383 819041 20.377 110 50 - 200 0.0060 +/-0.50
hrysene-d12 724034 28.095 583021 28.095 124 50 - 200 0.0000 +/-0.50  LHS-IAS-07 (20H1022-07) Lab File ID: F2024013.D Analyzed: 08/27/20 15:44  henanthrene-d10 900257 20.383 819041 20.377 110 50 - 200 0.0060 +/-0.50
LHS-IAS-07 (20H1022-07)         Lab File ID: F2024013.D         Analyzed: 08/27/20 15:44           nenanthrene-d10         900257         20.383         819041         20.377         110         50 - 200         0.0060         +/-0.50
henanthrene-d10 900257 20.383 819041 20.377 110 50 - 200 0.0060 +/-0.50
hrysene-d12 670019 28.095 583021 28.095 115 50 - 200 0.0000 +/-0.50
LHS-IAS-08 (20H1022-08)  Lab File ID: F2024014.D  Analyzed: 08/27/20 16:22
henanthrene-d10 963239 20.383 819041 20.377 118 50 - 200 0.0060 +/-0.50
hrysene-d12 833931 28.095 583021 28.095 143 50 - 200 0.0000 +/-0.50
LHS-IAS-09 (20H1022-09) Lab File ID: F2024015.D Analyzed: 08/27/20 17:00
henanthrene-d10 807351 20.377 819041 20.377 99 50 - 200 0.0000 +/-0.50
hrysene-d12 589659 28.095 583021 28.095 101 50 - 200 0.0000 +/-0.50
LHS-IAS-10 (20H1022-10 ) Lab File ID: F2024016.D Analyzed: 08/27/20 17:37
henanthrene-d10 833997 20.376 819041 20.377 102 50 - 200 -0.0010 +/-0.50
hrysene-d12 679351 28.095 583021 28.095 117 50 - 200 0.0000 +/-0.50



# INTERNAL STANDARD AREA AND RT SUMMARY

## TO-10A/EPA 680 Modified

			Reference	Reference		Area %		RT Diff	$\Box$	
Internal Standard	Response	RT	Response	RT	Area %	Limits	RT Diff	Limit	$ _{Q} $	
FLHS-IAS-11 (20H1022-11 )			Lab File ID: F2024	<u> </u> 		Analyzed: 08/2	8/20 09:02	<u> </u>	Щ	
Phenanthrene-d10	865195	20.376	878084	20.376	99	50 - 200	0.0000	+/-0.50	$\Box$	
Chrysene-d12	686586	28.087	692538	28.095	99	50 - 200	-0.0080	+/-0.50	$\vdash$	
FLHS-IAS-12 (20H1022-12 )			Lab File ID: F2024	I 1105.D		Analyzed: 08/2	8/20 09:40			
Phenanthrene-d10	898643	20.377	878084	20.376	102	50 - 200	0.0010	+/-0.50	$\Box$	
Chrysene-d12	755229	28.095	692538	28.095	109	50 - 200	0.0000	+/-0.50		
FLHS-IAS-13 (20H1022-13)			Lab File ID: F2024	1106.D		Analyzed: 08/2	Analyzed: 08/28/20 10:17			
Phenanthrene-d10	920445	20.377	878084	20.376	105	50 - 200	0.0010	+/-0.50	П	
Chrysene-d12	761499	28.095	692538	28.095	110	50 - 200	0.0000	+/-0.50		
FLHS-IAS-14 (20H1022-14)			Lab File ID: F2024	1107.D		Analyzed: 08/28/20 10:55				
Phenanthrene-d10	650679	20.377	878084	20.376	74	50 - 200	0.0010	+/-0.50		
Chrysene-d12	523172	28.087	692538	28.095	76	50 - 200	-0.0080	+/-0.50		
FLHS-IAS-15 (20H1022-15)	•	•	Lab File ID: F2024	1108.D	•	Analyzed: 08/28/20 11:32				
Phenanthrene-d10	847237	20.377	878084	20.376	96	50 - 200	0.0010	+/-0.50		
Chrysene-d12	693026	28.087	692538	28.095	100	50 - 200	-0.0080	+/-0.50		
FLHS-IAS-16 (20H1022-16)			Lab File ID: F2024	1109.D		Analyzed: 08/2	8/20 12:10			
Phenanthrene-d10	834189	20.377	878084	20.376	95	50 - 200	0.0010	+/-0.50		
Chrysene-d12	711431	28.087	692538	28.095	103	50 - 200	-0.0080	+/-0.50		
FLHS-IAS-17 (20H1022-17)			Lab File ID: F2024	1110.D		Analyzed: 08/2	8/20 12:47			
Phenanthrene-d10	767076	20.376	878084	20.376	87	50 - 200	0.0000	+/-0.50		
Chrysene-d12	684155	28.087	692538	28.095	99	50 - 200	-0.0080	+/-0.50		
FLHS-IAS-18 (20H1022-18)			Lab File ID: F2024	1111.D		Analyzed: 08/2	8/20 13:25			
Phenanthrene-d10	681381	20.377	878084	20.376	78	50 - 200	0.0010	+/-0.50		
Chrysene-d12	575156	28.087	692538	28.095	83	50 - 200	-0.0080	+/-0.50		
FLHS-IAS-19 (20H1022-19)			Lab File ID: F2024	1112.D		Analyzed: 08/2	8/20 14:02			
Phenanthrene-d10	721125	20.377	878084	20.376	82	50 - 200	0.0010	+/-0.50		
Chrysene-d12	593273	28.087	692538	28.095	86	50 - 200	-0.0080	+/-0.50		
FLHS-IAS-20 (20H1022-20 )			Lab File ID: F2024	1113.D		Analyzed: 08/2	8/20 14:40			
Phenanthrene-d10	751125	20.377	878084	20.376	86	50 - 200	0.0010	+/-0.50		
Chrysene-d12	596059	28.087	692538	28.095	86	50 - 200	-0.0080	+/-0.50		



# CONTINUING CALIBRATION CHECK

				RE:	SPONSE FACTOR	% DIFF / DRIFT		
COMPOUND	TYPE	STD	CCV	ICAL	CCV	MIN (#)	CCV	LIMIT (#)

<sup>#</sup> Column to be used to flag Response Factor and %Diff/Drift values with an asterisk

<sup>\*</sup> Values outside of QC limits



# CERTIFICATIONS

# Certified Analyses included in this Report

**Analyte** Certifications

No certified Analyses included in this Report

 $The \ CON-TEST \ Environmental \ Laboratory \ operates \ under \ the \ following \ certifications \ and \ accreditations:$ 

AIHA         AIHA-LAP, LLC - ISO17025:2017         100033         03/1/2022           MA         Massachusetts DEP         M-MA100         06/30/2021           CT         Connecticut Department of Publiic Health         PH-0567         09/30/2021           NY         New York State Department of Health         10899 NELAP         04/1/2021           NH-S         New Hampshire Environmental Lab         2516 NELAP         02/5/2021           RI         Rhode Island Department of Health         LA000112         12/30/2020           NC         North Carolina Div. of Water Quality         652         12/31/2020           NJ         New Jersey DEP         MA007 NELAP         06/30/2021           FL         Florida Department of Health         E871027 NELAP         06/30/2021           VT         Vermont Department of Health Lead Laboratory         LL015036         07/30/2021           VA         Commonwealth of Virginia         460217         12/14/2020           NH-P         New Hampshire Environmental Lab         2557 NELAP         09/6/2020           VT-DW         Vermont Department of Health Drinking Water         VT-255716         06/12/2021           NC-DW         North Carolina Department of Health         25703         07/31/2021           PA <td< th=""><th>Code</th><th>Description</th><th>Number</th><th>Expires</th></td<>	Code	Description	Number	Expires
CT         Connecticut Department of Publile Health         PH-0567         09/30/2021           NY         New York State Department of Health         10899 NELAP         04/1/2021           NH-S         New Hampshire Environmental Lab         2516 NELAP         02/5/2021           RI         Rhode Island Department of Health         LA000112         12/30/2020           NC         North Carolina Div. of Water Quality         652         12/31/2020           NJ         New Jersey DEP         MA007 NELAP         06/30/2021           FL         Florida Department of Health         E871027 NELAP         06/30/2021           VT         Vermont Department of Health Lead Laboratory         LL015036         07/30/2021           ME         State of Maine         2011028         06/9/2021           VA         Commonwealth of Virginia         460217         12/14/2020           NH-P         New Hampshire Environmental Lab         2557 NELAP         09/6/2020           VT-DW         Vermont Department of Health Drinking Water         VT-255716         06/12/2021           NC-DW         North Carolina Department of Health         25703         07/31/2021           PA         Commonwealth of Pennsylvania DEP         68-05812         06/30/2021	AIHA	AIHA-LAP, LLC - ISO17025:2017	100033	03/1/2022
NY         New York State Department of Health         10899 NELAP         04/1/2021           NH-S         New Hampshire Environmental Lab         2516 NELAP         02/5/2021           RI         Rhode Island Department of Health         LAO00112         12/30/2020           NC         North Carolina Div. of Water Quality         652         12/31/2020           NJ         New Jersey DEP         MA007 NELAP         06/30/2021           FL         Florida Department of Health         E871027 NELAP         06/30/2021           VT         Vermont Department of Health Lead Laboratory         LL015036         07/30/2021           ME         State of Maine         2011028         06/9/2021           VA         Commonwealth of Virginia         460217         12/14/2020           NH-P         New Hampshire Environmental Lab         2557 NELAP         09/6/2020           VT-DW         Vermont Department of Health Drinking Water         VT-255716         06/12/2021           NC-DW         North Carolina Department of Health         25703         07/31/2021           PA         Commonwealth of Pennsylvania DEP         68-05812         06/30/2021	MA	Massachusetts DEP	M-MA100	06/30/2021
NH-S         New Hampshire Environmental Lab         2516 NELAP         02/5/2021           RI         Rhode Island Department of Health         LAO00112         12/30/2020           NC         North Carolina Div. of Water Quality         652         12/31/2020           NJ         New Jersey DEP         MA007 NELAP         06/30/2021           FL         Florida Department of Health         E871027 NELAP         06/30/2021           VT         Vermont Department of Health Lead Laboratory         LL015036         07/30/2021           ME         State of Maine         2011028         06/9/2021           VA         Commonwealth of Virginia         460217         12/14/2020           NH-P         New Hampshire Environmental Lab         2557 NELAP         09/6/2020           VT-DW         Vermont Department of Health Drinking Water         VT-255716         06/12/2021           NC-DW         North Carolina Department of Health         25703         07/31/2021           PA         Commonwealth of Pennsylvania DEP         68-05812         06/30/2021	CT	Connecticut Department of Publilc Health	PH-0567	09/30/2021
RI       Rhode Island Department of Health       LAO00112       12/30/2020         NC       North Carolina Div. of Water Quality       652       12/31/2020         NJ       New Jersey DEP       MA007 NELAP       06/30/2021         FL       Florida Department of Health       E871027 NELAP       06/30/2021         VT       Vermont Department of Health Lead Laboratory       LL015036       07/30/2021         ME       State of Maine       2011028       06/9/2021         VA       Commonwealth of Virginia       460217       12/14/2020         NH-P       New Hampshire Environmental Lab       2557 NELAP       09/6/2020         VT-DW       Vermont Department of Health Drinking Water       VT-255716       06/12/2021         NC-DW       North Carolina Department of Health       25703       07/31/2021         PA       Commonwealth of Pennsylvania DEP       68-05812       06/30/2021	NY	New York State Department of Health	10899 NELAP	04/1/2021
NC         North Carolina Div. of Water Quality         652         12/31/2020           NJ         New Jersey DEP         MA007 NELAP         06/30/2021           FL         Florida Department of Health         E871027 NELAP         06/30/2021           VT         Vermont Department of Health Lead Laboratory         LL015036         07/30/2021           ME         State of Maine         2011028         06/9/2021           VA         Commonwealth of Virginia         460217         12/14/2020           NH-P         New Hampshire Environmental Lab         2557 NELAP         09/6/2020           VT-DW         Vermont Department of Health Drinking Water         VT-255716         06/12/2021           NC-DW         North Carolina Department of Health         25703         07/31/2021           PA         Commonwealth of Pennsylvania DEP         68-05812         06/30/2021	NH-S	New Hampshire Environmental Lab	2516 NELAP	02/5/2021
NJ         New Jersey DEP         MA007 NELAP         06/30/2021           FL         Florida Department of Health         E871027 NELAP         06/30/2021           VT         Vermont Department of Health Lead Laboratory         LL015036         07/30/2021           ME         State of Maine         2011028         06/9/2021           VA         Commonwealth of Virginia         460217         12/14/2020           NH-P         New Hampshire Environmental Lab         2557 NELAP         09/6/2020           VT-DW         Vermont Department of Health Drinking Water         VT-255716         06/12/2021           NC-DW         North Carolina Department of Health         25703         07/31/2021           PA         Commonwealth of Pennsylvania DEP         68-05812         06/30/2021	RI	Rhode Island Department of Health	LAO00112	12/30/2020
FL         Florida Department of Health         E871027 NELAP         06/30/2021           VT         Vermont Department of Health Lead Laboratory         LL015036         07/30/2021           ME         State of Maine         2011028         06/9/2021           VA         Commonwealth of Virginia         460217         12/14/2020           NH-P         New Hampshire Environmental Lab         2557 NELAP         09/6/2020           VT-DW         Vermont Department of Health Drinking Water         VT-255716         06/12/2021           NC-DW         North Carolina Department of Health         25703         07/31/2021           PA         Commonwealth of Pennsylvania DEP         68-05812         06/30/2021	NC	North Carolina Div. of Water Quality	652	12/31/2020
VT         Vermont Department of Health Lead Laboratory         LL015036         07/30/2021           ME         State of Maine         2011028         06/9/2021           VA         Commonwealth of Virginia         460217         12/14/2020           NH-P         New Hampshire Environmental Lab         2557 NELAP         09/6/2020           VT-DW         Vermont Department of Health Drinking Water         VT-255716         06/12/2021           NC-DW         North Carolina Department of Health         25703         07/31/2021           PA         Commonwealth of Pennsylvania DEP         68-05812         06/30/2021	NJ	New Jersey DEP	MA007 NELAP	06/30/2021
ME         State of Maine         2011028         06/9/2021           VA         Commonwealth of Virginia         460217         12/14/2020           NH-P         New Hampshire Environmental Lab         2557 NELAP         09/6/2020           VT-DW         Vermont Department of Health Drinking Water         VT-255716         06/12/2021           NC-DW         North Carolina Department of Health         25703         07/31/2021           PA         Commonwealth of Pennsylvania DEP         68-05812         06/30/2021	FL	Florida Department of Health	E871027 NELAP	06/30/2021
VA         Commonwealth of Virginia         460217         12/14/2020           NH-P         New Hampshire Environmental Lab         2557 NELAP         09/6/2020           VT-DW         Vermont Department of Health Drinking Water         VT-255716         06/12/2021           NC-DW         North Carolina Department of Health         25703         07/31/2021           PA         Commonwealth of Pennsylvania DEP         68-05812         06/30/2021	VT	Vermont Department of Health Lead Laboratory	LL015036	07/30/2021
NH-P New Hampshire Environmental Lab 2557 NELAP 09/6/2020 VT-DW Vermont Department of Health Drinking Water VT-255716 06/12/2021 NC-DW North Carolina Department of Health 25703 07/31/2021 PA Commonwealth of Pennsylvania DEP 68-05812 06/30/2021	ME	State of Maine	2011028	06/9/2021
VT-DW Vermont Department of Health Drinking Water VT-255716 06/12/2021  NC-DW North Carolina Department of Health 25703 07/31/2021  PA Commonwealth of Pennsylvania DEP 68-05812 06/30/2021	VA	Commonwealth of Virginia	460217	12/14/2020
NC-DW North Carolina Department of Health 25703 07/31/2021 PA Commonwealth of Pennsylvania DEP 68-05812 06/30/2021	NH-P	New Hampshire Environmental Lab	2557 NELAP	09/6/2020
PA Commonwealth of Pennsylvania DEP 68-05812 06/30/2021	VT-DW	Vermont Department of Health Drinking Water	VT-255716	06/12/2021
•	NC-DW	North Carolina Department of Health	25703	07/31/2021
MI Dept. of Env, Great Lakes, and Energy 9100 10/1/2020	PA	Commonwealth of Pennsylvania DEP	68-05812	06/30/2021
	MI	Dept. of Env, Great Lakes, and Energy	9100	10/1/2020

Page 32 of 35

http://www.contestlabs.com

CHAIN OF CUSTODY RECORD (AIR)

Doc #378 Rev 1\_03242017

,	ı	1				

39 Spruce Street	Page
Fast Longmondow	MA 01020

*****	Fax: 413-525-6405			Entrasteri	Taja sa marana	ie		ANALY	Eas SIS REC	St Longr	neado: FN	w, MA C	11028	
Company Name:	Email: info@contestlabs.co	om	7-Day		10-Day 🔰	se, reality materials and		T	1				1 662566	
Address: 213 Court	Worderd & Curran		Due Date:			\						Hg	Please fill sign, dat	l out completely e and retain the
Phone: 20			4.0-	(0.5824)))	roval Required	_							yellow	copy for your records
Project Name:	FLHS IA	·	1-Day 2-Day	H	3-Day [	-								records
Project Location:	Fichield CT		Z-Day	<u> </u>	4-Day (_ DBElivery						_	_   8	Summa	canisters and
Project Number: 2	28875		Format:	PDF	EXCEL	7					Initial	ina Re		trollers must be within 15 days c
Project Manager:	eorge Franklin		Other:	, 0,	LACEL [						P P	Receipt Press	. receipt o	r rental fees will apply
Con-Test Quote Name/Number:	. 0			Data Pkg Re			$\exists$		l		Pressure	essi   C	,	
Invoice Recipient:  Sampled By:  GCR  A	reg Reynolds		Email To:	graino	ldsewood	rd Curi	ar.con				J. e	Pressure	For sum flov	ma canister and controller
	ryya'		Fax To #:	of Frank	lin porcoo	adeu	ran.com	18				Te		ion please refer Fest's Air Media
Lab Use	Client Use	Collectio		Duration	Flow Rate	Matrix		PCB					■ 140-100 (40-100)(40-100 (40-100 (40-100 (40-100 (40-100 (40-100 (40-100 (40-100)(40-100 (40-100 (40-100 (40-100)(40-100 (40-100)(40-100 (40-100)	reement
Con-Test Work Order#	Client Sample ID / Description	Beginning Date/Time	Ending Date/Time	Total Minutes Sampled	m³/min	- P300 (110)	Liter	78 I					Summa Ca ID	n Flow Controller ID
niga ang ang CSI paga ini ang a	Filts-125-01	8/18/20	732	360	2.55	IA	918	X			$\neg$			
<u> </u>	FeH5-145-02	8/18/20	745	360	2.512	1	904.3	<b> </b>		+	_			
63	FLH5-1A5-03	8/18/20	759	360	2,700		972	$\dagger \dagger \dagger$	1	1 1	_			
<u>04</u>	FeHS-145-04	8/18/20	~	364	2,522		918	H		<del>                                     </del>		+-		
G5	FLHS-145-05	8/18/20	807	360	2,518		966.5	H	_	1 1	tim	es or	n chain	are
SCO	FLHS-1AS-06	8/18/20		360	2.552		918,7			1	_		nes, end	
G	FLHS-1AS-07	8/18/20	827	360	2.524	1	968.5	H +	<del>-</del>	f			alculate	d 🕌
32	FUHS-1AS-08	8/18/20	831	360	2,554		919.3		_	$\vdash$			at. JLH	<u></u>
29	FUH5-115-09	8/8/20		360	2,541	1	914.6			$\vdash$	0/2	0/20	<u>20</u> T	
Comments:										<u>Ll_</u>	_		<u> </u>	
					ase use the foll concentration v - High; M - Med	within tl	he Conc Cod	colum	above:				Matrix	Codes:
delinguished by: (signature)	Date/Time:	1.4.2.4.183			Special	everfusivership and makes							The second second	DIL GAS IDOOR AIR
117119	+	MA				Brans Activities of Children	CP Required						AMB =	AMBIENT
egoved by: (signature)	Date/Time:				MCP Certi		orm Required		1.00			-8.0	D = DU	JB SLAB P
clinquished by: (signature)	2819 De 5:48 Date/Time:	63					CP Required	444		QIII Myrical	- P-		BL = Bi	
auala len	8/19/20 1/00				RCP Certi	ication F	orm Required	4111			etlebe.			
eceived by: (signature)	Date/frime:					die	Other			. Es				
elinquished by: (signature)	8/9/20 1900	Others							NEL	AC and	AlHA+	LAP, L	LC Accredit	æd
, > - failing on o )	Date/Time:	Project Entil	-	_	eggittaga ayan ayan	. —				Other				PCB ONLY
eceived by: (signature)	Date/Time:	<del> </del>	Governmen Federal	< 42 com	Municipality 21 J		MWRA School	☐ W	ATA			togram	4-	
			City		Brownfield		MBTA			L A	ιΠΑ- <u>Ι</u> Α	\P,LLC		Non Soxhlet

Page 33 of 35

returned within 15 days of Soxhlet Non Soxhlet Please fill out completely, sign, date and retain the flow controllers must be receipt or rental fees will For summa canister and information please refer Controller ID Summa canisters and to Con-Test's Air Media yellow capy for your PCB ONLY IA = INDOOR AIR Flow flow controller AMB = AMBIENT SS = SUB SLAB SG = SOIL GAS Matrix Codes: BL = BLANK 0 = Other NELAC and Alha-LAP, LLC Accredited D = DUP Summa Can ₽ East Longmeadow, MA 01028 ANALYSIS REQUESTED Chromatogram Lab Receipt Pressure AIHA-LAP, LLC . 무 COD-KES Final Pressure Initial Pressure Other Please use the following codes to indicate possible sample H - High; M - Medium; L - Low; C - Clean; U - Unknown concentration within the Conc Code column above: WRTA **K**( 9180 907.2 0206 909.4 720.3 1913.5 MA MCP Required MCP Certification Form Required CT RCP Required RCP Certification Form Required Other 929.9 Volume 903.1 921.1 MWRA School MBTA Special Requirements Email To: Arems (ds @ wooderdan) Matrix Code CHAIN OF CUSTODY RECORD (AIR) X m³/min L/min 2.520 2.554 2,520 2.538 2526 Flow Rate 2.550 Municipality 2.583 2.509 Brownfield 41.10 10-Day EXCEL 3-Day 4-Day CLP Like Data Pkg Required: 21 ] 14 / ran! 360 360 360 360 Duration 360 Minutes Sampled B 787 360 Total 전 Government Date/Time Due Date: Fax To #: 9/20 856 8/18/40 845 456 206 ormat: 226 Ending 245 Federal 851 Other: 7-Day -Day Collection Data -Day Çit Project Entity Beginning Date/Time Other JOHIOD 3 Phone: 413-525-2332 Email: info@contestlabs.com & Called Client Sample ID / Description Date/Time: 250 Fax: 413-525-6405 7/K-1/K-1/Z F1#5-145-16 7K-185-13 1-1K-1K-14 FCH5-145-17 Jate/Tíme: 7-1K-1AS-1S Date/Time: Date/Time: Date/Time: FUB-1.45-10 F176-118-1 F1 15-18-1 Client Use アストに Reguistes bodad O nearye See of the GSR NAK Con-Test Quote Name/Number: COD-TEST Relinquished by; (signature) Relinquished by: (signature) lyed by: (signafure) Received by: (signature) ed by: (signature Work Order# 9 7 Con-Test Lab Use  $\bigcirc$ M invoice Recipient: Project Location: Project Manager: Project Number: Sampled By: Comments: Address: Phone:

N.

Page

39 Spruce Street

Doc #378 Rev 1\_03242017

http://www.contestlabs.com

	* * * * * * * * * * * * * * * * * * *	カガンエンに		http://www.	http://www.contestlabs.com		Doc #378 Rev 1_03242017	ev 1_0324	2017				7	
	COD-LEST	Phone: 413-525-2332	CHA	VIN OF CUST	CHAIN OF CUSTODY RECORD (AIR)	AIR)			39 Spru	39 Spruce Street	st MA	Pag 01028	Page Z of Z	
		Fax: 413-525-6405		Guiteatha	timate de la	16	¥	ANALYSIS REQUESTED	REQUE	STED		200		
	Company Mames	Email: Info@contestiabs.com	7-Day Due Date	<b>]</b>	10-Day						. #	- S	Please fill out completely,	ely,
	213 Gults	Midlething		rate was no	37=3111(15=24)112/43					a proposition (see )		<b>S</b>	sign, date and retain the yellow copy for your	e C
		6116	1-Day		3-Day								records	
	Project Location:	1 32-14	2-Day		4-Day					l			Summa canisters and	(* (*) (*)
	Project Number: 2788	25 CT	Format:	PDF	EXCEI					nitia			now controllers must be returned within 15 days of	တ် မ
	Project Manager: George	Franklin	Other:		1	7				l Pre	l Pre	ĕ eipt	receipt or rental fees will apply	
	ame/Nun		CLP Like	CLP Like Data Pkg Required:	juired:					ssu		1 1000	For summa canister and	] <sub>E</sub>
	vient:	Gray Rayuslds	Email To:	00	( <u>A</u> S			5		re			flow controller	
	각 강	,	Fax To #:	12 fran	4/12			8/					Information please refer to Con-Test's Air Media	<u>a</u> . e
	Lab Use	Client Use	Collection Data	V Duration	Flow Rate	Matrix	Volume	<del>]</del>					Agreement	
	Con-Test Work Order#	Client Sample ID / Description	Beginning Ending Date/Time Date/Time	Total Minutes Sampled	m³/min L/min	Code	Liters	7				55	Summa Can Flow Controller ID	۵
	5	FUB-145-19	8/18/20 950	36	2.875	77	264.5	K						T
	9C	FUTS-145-20	1001 0481/8	360	2.84	174	922.9	×						T
												<u> </u>		Τ
												<u> </u>		Τ
												+		1
												╂		
		The state of the s										<del> </del>		
												_	The state of the s	Τ
												1,65		T
	Comments: 20 Sumples			Ple	Please use the following codes to indicate possible sample	lowing code	es to indica	te possib	le sample					T
	/ extra Put	of do not run		Ť	concentration within the Conc Code column above: H - High; M - Medium; L - Low; C - Clean; U - Unknown	within the Jium; L - Lo	Conc Code w; C - Cle	column a an; U - U	ibove: nknown			<b>≪</b> 1 ∪	Matrix Codes:	· · · · · · · · · · · · · · · · · · ·
	Relinquished by: (signature)	Date/Time:	Detection Limit Requirement	Will be all the	Speetal	Special Requirements MA MCP Req	quirements MA MCP Required					, <u> </u>	IA = INDOOR AIR AMB = AMBIENT	
/	Received by (signature)	F B Ax Date/Time:	ANYTHINGS ANTO CONTROL OF THE CONTROL		MCP Cert	MCP Certification Form Required	ttion Form Required		9		V		ss = sub slab D = DUP Bl = BLANK	
ح ال	Redinguished by: (signature)	(KM) Date/Time:	ë		RCP Cert	RCP Certification Form Required	n Required	F		ANALYTICAL LABORATORY	PRATORY M. COM		0 = Other	
Pag	Received by: (signature) (0 <	S/19/22 19/2	Park to the state of the state				Other						The state of the s	
e 34	Relinquished by: (signature)	Date/Time:	Project Entity						jō	Other			PCB ONLY	
of 35	Received by: (signature)	Date/Time:	Government Federal	Ĕ □□	Municipality 21 J		MWRA School	☐ WRTA	<u>⊔⊔</u> ∢	Chro	Chromatogram AIHA-LAP, LLC	ΕŲ	Soxhlet  Non Soxhlet	hlet
5			City		Brownfield		MBTA							

I Have Not Confirmed Sample Container
Numbers With Lab Staff Before
Relinquishing Over
Samples\_\_\_\_\_\_



Doc# 278 Rev 6 2017

Air Media Sample Receipt Checklist - (Rejection Criteria Listing - Using Acceptance Policy) Any False Statement will be brought to the attention of the Client - State True or False

A			_ ~ _		on of the Clien	it - State True	or raise		
		dard	SCur	······································	~ 1 ~		<b>T</b>		
Received			<u> </u>	Date		1120	Time	_1900_	
How were the s	•		In Cooler In Box	T	On Ice Ambient	-	No Ice Melted Ice		<del></del>
received Were samples		omnoraturo	III DOX	By Gun #		Actual Temp -			**
· ·	ance? 2-	•	7	By Blank #		Actual Temp -			_
Was Custo		-	LA	<u>.</u>		nples Tampere		IA	<b>_</b>
Was COC	-	•	7	-		Agree With S		1	
	=	e caps/valve	s on anv sa	amples?	American Communication of the	Ü	•		_
Is COC in ink/ L	-	•				•			
Did COC Includ	-	Client	<b>T</b>	Analysis	1	Sampler	Name	Ī	
Pertinent Inform		Project .	——————————————————————————————————————	ID's	-7	Collection Da			-
Are Sample Lat			ible?	. T		•		E	-
Are there Rush		F			s notified?				
Samples are re	-		time?	T	o nounou.		<del></del>	•	
		ia Used?	7		Individually Ce	rtified Cans?	F		
	•	rip Blanks?		-	Is there enoug		T	-	
1920	#48000000000000000000000000000000000000	enderen er er febrek							
Containe	rs:	#	Size	regulation.	Duration		Access		
Summa Ca	ans					Nut/Ferrule		IC Train	
Tedlar Ba			- 1 - 1 - 1 - 1 - 1 - 1 - 1 - 1 - 1 - 1	10111		Tubing			
TO-17 Tub						T-Connector		Shipping Ch	iarges
Radiello						Syringe Tedlar			
Pufs/TO-1	18	21				rediai			
Can #s	· · · · · · · · · · · · · · · · · · ·				Reu #s				
			·····						
					· · · · · · · · · · · · · · · · · · ·				
Unused Mo					Pufs/T				
CE173C-5					<u>0-064130</u> 0-	<u>11 -66</u>	-11	-110	
					<u>්</u>		-10 +13	-16	
					704		-14	-19	
					0(		-15	-25	
Comments:									
									J
								Page	35 of 35